NGC 1266 AS A LOCAL CANDIDATE FOR RAPID CESSATION OF STAR FORMATION

K. Alatalo^{1,2}, K. Nyland³, G. Graves^{1,4}, S. Deustua⁵, K. Shapiro Griffin⁶, P.-A. Duc⁷, M. Cappellari⁸, R. M. McDermid^{9,10,11}, T. A. Davis¹², A. F. Crocker¹³, L. M. Young^{3,14}, P. Chang¹⁵, N. Scott^{16,17}, S. L. Cales¹⁸, E. Bayet⁸, L. Blitz¹, M. Bois¹⁹, F. Bournaud⁷, M. Bureau⁸, R. L. Davies⁸, P. T. de Zeeuw^{12,20}, E. Emsellem^{12,21}, S. Khochfar²², D. Krajnović²³, H. Kuntschner⁸, R. Morganti^{24,25}, T. Naab²⁶, T. Oosterloo^{24,25}, M. Sarzi²⁷, P. Serra^{24,28}, A. Weijmans²⁹

Draft version December 5, 2013

ABSTRACT

We present new Spectrographic Areal Unit for Research on Optical Nebulae (SAURON) integral-field spectroscopy and Swift Ultraviolet Optical Telescope (UVOT) observations of molecular outflow host galaxy NGC 1266 that indicate NGC 1266 has experienced a rapid cessation of star formation. Both the SAURON maps of stellar population age and the Swift UVOT observations demonstrate the presence of young (< 1 Gyr) stellar populations within the central 1 kpc, while existing Combined Array for Research in Millimeter-wave Astronomy (CARMA) CO(1–0) maps indicate that the sites of current star formation are constrained to the inner few hundred parsecs of the galaxy only. The optical spectrum of NGC 1266 from Moustakas & Kennicutt (2006) reveal a characteristic post-starburst (K+A) stellar population and Davis et al. (2012) confirm that ionized gas emission in the system originate from a shock. Galaxies with K+A spectra and shock-like ionized gas line ratios may comprise an important, overlooked segment of the post-starburst population, containing exactly those objects in which the AGN is actively expelling the star-forming material. While AGN activity is not the likely driver of the post-starburst event that occurred 500 Myr ago, the faint spiral structure seen in the Hubble Space Telescope (HST) Wide-field Camera 3 (WFC3) Y-, J- and H-band imaging seems to point to the possibility of gravitational torques being the culprit. If the molecular gas were driven into the center at the same time as the larger scale galaxy disk underwent quenching, the AGN might be able to sustain the presence of molecular gas for ≥ 1 Gyr by cyclically injecting turbulent kinetic energy into the dense molecular gas via a radio jet, inhibiting star formation.

Keywords: galaxies: active — galaxies: individual (NGC 1266) — galaxies: evolution

1. INTRODUCTION

The present-day galaxy population has a bimodal color distribution, with a genuine lack of intermediate-color galaxies (Strateva et al. 2001; Baldry et al. 2004). The lack of galaxies in the "green valley" suggests that galaxies migrate rapidly between the blue cloud and red sequence, requiring a rapid

¹Department of Astronomy, Hearst Field Annex, University of California -Berkeley, California 94720, USA

quenching of star formation (SF; Bell et al. 2004; Faber et al. 2007). Recent simulations have suggested that active galactic nuclei (AGN) may be capable of shutting down SF by heating and driving out gas (Springel, Di Matteo & Hernquist 2005; Hopkins et al. 2005; Croton et al. 2006; Debuhr et al. 2012). While circumstantial evidence for the quenching of SF via AGN feedback exists (Schawinski et al. 2007), direct evidence has been scarce. There are promising can-

Technology, PO Box 218, Hawthorn, VIC 3122, Australia

²Infrared Processing and Analysis Center, California Institute of Technology, Pasadena, California 91125, USA

³Physics Department, New Mexico Tech, Socorro, NM 87801, USA

⁴Department of Astrophysical Sciences, Princeton University, Princeton, New Jersey 08544, USA

⁵Space Telescope Science Institute, 3700 San Martin Drive, Baltimore, MD 21218, USA

⁶Space Sciences Research Group, Northrop Grumman Aerospace Systems, Redondo Beach, CA 90278, USA

⁷Laboratoire AIM Paris-Saclay, CEA/IRFU/SAp – CNRS – Université Paris Diderot, 91191 Gif-sur-Yvette Cedex, France

⁸Sub-Dept. of Astrophysics, Dept. of Physics, University of Oxford, Denys

Wilkinson Building, Keble Road, Oxford, OX1 3RH, UK ⁹Australian Astronomical Observatory, PO Box 296, Epping, NSW 1710,

Australia ¹⁰Department of Physics and Astronomy, Macquarie University, NSW 2109,

Australia ¹¹Gemini Observatory, Northern Operations Centre, 670 N. A'ohoku Place,

Hilo, HI 96720, USA ¹²European Southern Observatory, Karl-Schwarzschild-Str. 2, 85748 Garch-

ing. Germany ¹³Department of Physics and Astronomy, University of Toledo, Toledo, OH

¹⁴National Radio Astronomy Observatory, Socorro, NM 87801, USA

¹⁵Department of Physics, University of Wisconsin - Milwaukee, Milwaukee, WI 53201, USA

¹⁶Centre for Astrophysics & Supercomputing, Swinburne University of

¹⁷Sydney Institute for Astronomy (SIfA), School of Physics, The University of Sydney, NSW, 2006, Australia

¹⁸Department of Astronomy, Faculty of Physical and Mathematical Sciences, Universidad de Concepción, Casilla 160-C, Concepción, Chile

¹⁹Observatoire de Paris, LERMA and CNRS, 61 Av. de l'Observatoire, F-75014 Paris, France

²⁰Sterrewacht Leiden, Leiden University, Postbus 9513, 2300 RA Leiden, the Netherlands

²¹Université Lyon 1, Observatoire de Lyon, Centre de Recherche Astrophysique de Lyon and Ecole Normale Supérieure de Lyon, 9 avenue Charles André, F-69230 Saint-Genis Laval, France ²²Max-Planck Institut für extraterrestrische Physik, PO Box 1312, D-85478

Garching, Germany

²³Leibniz-Institut f
ür Astrophysik Potsdam (AIP), An der Sternwarte 16, D-14482 Potsdam, Germany

²⁴Netherlands Institute for Radio Astronomy (ASTRON), Postbus 2, 7990 AA Dwingeloo, The Netherlands

²⁵Kapteyn Astronomical Institute, University of Groningen, Postbus 800, 9700 AV Groningen, The Netherlands

²⁶Max-Planck-Institut für Astrophysik, Karl-Schwarzschild-Str. 1, 85741 Garching, Germany

²⁷Centre for Astrophysics Research, University of Hertfordshire, Hatfield, Herts AL1 9AB, UK
²⁸CSIRO Astronomy and Space Science, Australia Telescope National Fa-

cility, PO Box 76, Epping, NSW 1710, Australia

²⁹Dunlap Institute for Astronomy & Astrophysics, University of Toronto, 50 St. George Street, Toronto, ON M5S 3H4, Canada

2 K. Alatalo et al.

didates for AGN-driven SF quenching in quasar hosts at $z \sim 2$ (Nesvadba et al. 2008; Cano-Díaz. 2012), but only limited information can be obtained from such distant objects. In the more local universe, the low-redshift quasar host Markarian 231 has recently been shown to exhibit a massive molecular outflow (Feruglio et al. 2010; Fischer et al. 2010; Aalto et al. 2012a). However, due to the high current SF rate, it is difficult to distinguish between a starburst and an AGNdriven origin for the outflow in this system. Other nearby galaxies with candidate AGN-driven molecular outflows such as M51 (Matsushita et al. 2007), NGC 3801 (Das et al. 2005; Hota et al. 2012) and NGC 1377 (Aalto et al. 2012b) have been similarly controversial, with compact starbursts or the effects of a recent major merger potentially dominating over any AGN feedback. Thus, examples of gas-rich systems unaltered by recent major mergers or strong starbursts are needed to better understand the role of AGN feedback in the SF history of local galaxies.

Post-starburst galaxies (i.e., K+A and E+A galaxies; Dressler & Gunn 1983; Zabludoff et al. 1996; Quintero et al. 2004; Goto 2005) may be an ideal demographic to study in the search for evidence of direct AGN-driven SF quenching. These galaxies tend to have undergone a rapid (< 1Gyr) cessation of SF (although a rapid onset of SF is also capable of forming post-starbursts; Falkenberg et al. 2009) and commonly lie in the green valley of the galaxy colormagnitude distribution. While some post-starburst galaxies show obvious signs of disruption and are likely the products of recent major mergers, the reason behind the abrupt halt of SF in others is less clear (Cales et al. 2011). Proposed methods of SF quenching in non-merging systems include strangulation and ram pressure stripping (as a gas-rich galaxy falls into a cluster environment and experiences tidal effects and winds, respectively; Evrard 1991; Fujita 1998; Bekki et al. 2002; Boselli & Gavazzi 2006), harassment (in which the gravitational potential of a galaxy is perturbed by its cluster neighbors; Icke 1985; Mihos 1995; Bekki 1998; Moore et al. 1996), tidal stripping (tidal disruption of cold gas due to nearby galaxies, like what is seen in Hickson Compact Groups; Verdes-Montenegro et al. 2001), morphological quenching (the tendency of the molecular gas within a bulgedominated system to be too stable against gravitational collapse to efficiently form stars; Martig et al. 2009) and AGNdriven feedback in the radiative (ionization, heating and radiation pressure; Ciotti & Ostriker 2007) or mechanical mode (nuclear winds and jets; Ciotti et al. 2010). Strangulation, ram pressure stripping and harassment require a dense cluster environment, tidal stripping requires a group environment and therefore cannot explain solitary post-starbursts, and morphological quenching should not generate the massive molecular outflows observed in some nearby galaxies. Thus, isolated post-starburst galaxies with actively outflowing gas provide snapshots of a critical phase of a galaxy's journey from starforming to the red sequence.

The discovery of the massive molecular outflow $(M_{\rm outflow} = 2.4 \times 10^7 \ {\rm M_{\odot}}, \dot{M} = 13 \ {\rm M_{\odot}} \ {\rm yr^{-1}})$ in NGC 1266 was originally reported in Alatalo et al. (2011). Recently, Davis et al. (2012) also presented their work on integral-field spectroscopic observations of the ionized gas in the nucleus of NGC 1266 and showed that the outflow is truly multiphase, consisting of ionized and atomic gas, molecular gas, X-ray emitting plasma and radio emitting plasma. Finally, Nyland et al. (2013) report on the discovery of a high brightness temperature VLBA point source within the nucleus of the

galaxy, providing definitive evidence of the presence of an AGN in the system. The distance to NGC 1266 is taken from ATLAS^{3D}, 29.9 Mpc, for which 1''=145 pc.

Here we report on the stellar population of NGC 1266, particularly how it has changed with time, how that change might relate to post-starburst objects in general, and how we might find other objects undergoing similar events. In §2, we describe the observations and data reduction of Hubble Space Telescope Wide-field Camera 3 (HST WFC3), *Swift* Ultraviolet Optical Telescope (UVOT), SAURON and the 2.3m Bok telescope at Kitt Peak. In §3, we show that NGC 1266 contains a post-starburst-like stellar population, and we discuss the implications of NGC 1266's re-classification as a post-starburst galaxy. In §5, we summarize our results and suggest future directions for NGC 1266 studies.

2. OBSERVATIONS AND DATA REDUCTION

2.1. *Hubble Space Telescope (HST)*

Visible and infrared images of NGC 1266 were obtained with the Hubble Wide Field Camera 3 (WFC3) instrument on the HST in December 2011. Table 1 lists the HST datasets identification, instrument, channel, filter and exposure time. All images are full frame, and were processed with the standard reduction pipeline CALWF3. Cleaned images were coadded, registered and scaled to a common pixel scale of 0.13 arcsec/pixel with MULTIDRIZZLE. The resulting drizzled images were flux calibrated and appear in Figure 5.

Table 1HST WFC3 Observations (Program 12525, 3 orbits)

Obs ID	Instrument	Channel	Filter	Exp. Time
				(seconds)
ibr702c6q	WFC3	IR	F160W	449
ibr702c7q	WFC3	IR	F140W	449
ibr702c9q	WFC3	IR	F110W	399
ibr702cbq	WFC3	IR	F160W	449
ibr702cdq	WFC3	IR	F140W	449
ibr702cfq	WFC3	IR	F110W	399

2.2. Swift Ultraviolet Optical Telescope (UVOT)

NGC 1266 was obverved with the *Swift* Ultraviolet-Optical Telescope (UVOT; Roming et al. 2005) under Target-of-Opportunity Program #31376 on March 15 and 17, 2009 for 9840s and 14220s in the near-UV (λ 2600) and far-UV(λ 1928) bands, respectively. Data were reduced using the automatic pipeline and coadded using the *Swift* task UVOTIMSUM from the HEASOFT package¹ (Breeveld et al. 2010). The resultant images were then sky-subtracted, and the sky root mean square noise was determined using the IDL DAOPHOT task SKY. All discussions hereafter focus on the far-UV (λ 1928) data.

2.3. SAURON

The Spectrographic Areal Unit for Research on Optical Nebulae (SAURON) is an integral-field spectrograph at the William Herschel Telescope (WHT; Bacon et al. 2001). The SAURON data of NGC 1266 were taken on the nights of

¹ HEASOFT software can be found at: http://heasarc.gsfc.nasa.gov/docs/software/lheasoft/

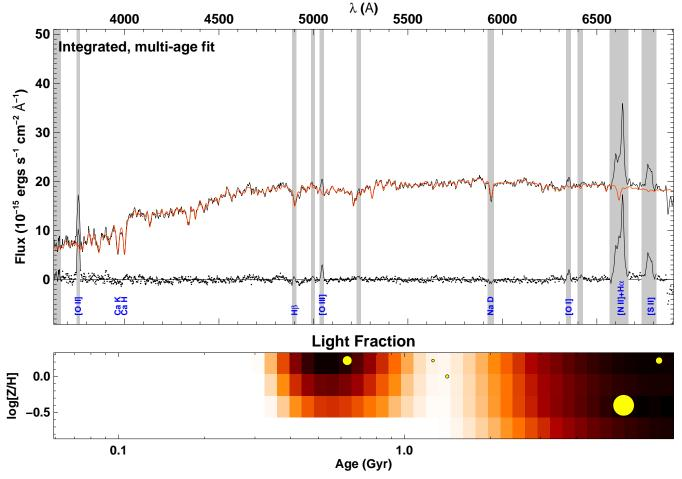


Figure 1. (Top): Integrated spectra (black) from 3800–6000 Å are overlaid with the stellar model fits from MIUSCAT multiplied by a weighting supplied by pPXF for both bursty (yellow) and continuous (red) modes, using a universal Kroupa Initial Mass Function (Kroupa 2001). Residuals (black points) and masked portions of the spectra (shaded gray) are also included, and well-known lines are identified in blue. The parameters of the integrated fit did not vary between different libraries (MILES or MIUSCAT; Vazdekis et al. 2010), though did depend on the chosen IMF (see Table 2). (Bottom): The relative age-metallicity weights derived from a pPXF fit to a continuous SF history using a universal Kroupa IMF (controlled by the line regularization weighting given through the REGUL keyword in pPXF; Cappellari & Emsellem 2004) for the spectrum. The redscale represents a linear light fraction weighting, with darker regions tending to have higher weights. The results of a bursty SF history light fraction weights are shown as yellow points (of which there are 5), with their size representing the relative contribution of each age and metallicity to the fit. Light fraction was derived using the V-band mass-to-light ratio for each metallicity and age bin using the universal Kroupa IMF.

2008 January 10 and 11, as part of the ATLAS $^{\rm 3D}$ observing campaign (Cappellari et al. 2011a). SAURON covers the wavelength range 4810 - 5350 Å with a spectral resolution of 105 km s $^{-1}$. The SAURON observations were reduced using the standard ATLAS $^{\rm 3D}$ pipeline (Cappellari et al. 2011a) and the processed data cubes were Voronoi binned (Cappellari & Copin 2003).

In order to measure the absorption line strengths, the data were first processed using GANDALF (Sarzi et al. 2006), providing the best-fit combination of absorption and emission lines. The emission contribution was then subtracted from the SAURON spectrum. All details of the $H\beta$ absorption ($H\beta_{abs}$) and single stellar population (SSP) modeling will be presented in McDermid et al. (2013), in prep. To apply astrometry to the SAURON images, the peak of the integrated SAURON map was matched to the peak of the V-band image from the Spitzer Infrared Nearby Galaxy Survey (SINGS) (Kennicutt et al. 2003). Since the SAURON wavelength range is nearest to V-band, this provided a reasonable match for the astrometry, allowing for WCS info based on the match to the

V-band data to be written into the SAURON ${\rm H}\beta_{\rm abs}$ and stellar age headers.

2.4. Long-slit Spectroscopy

We also provide a new analysis of long-slit spectroscopy originally published in Moustakas & Kennicutt (2006). These data were originally obtained at the 2.3m Bok telescope on Kitt Peak using the Boller & Chivens spectrograph, providing for spectral coverage between 3600 and 6900 Å with 2.75 Å pixels and a full-width at half maximum resolution of 8 Å, through a 2"5 wide by 3'3 long slit. A spectroscopic drift scan technique (scanning the slit across the galaxy while integrating) was used to construct an integrated spectrum. The drift scan length perpendicular to the slit for NGC 1266 was 55", with a total exposure time of 2400 s. The nuclear spectrum of NGC 1266 was obtained based on five-minute exposures using a fixed $2''.5 \times 2''.5$ slit aperture. The final flux calibrated spectra of the nucleus and integrated data for NGC 1266 were delivered in a FITS table to be analyzed for this paper, and further detail on the reduction and analysis techniques are avail-

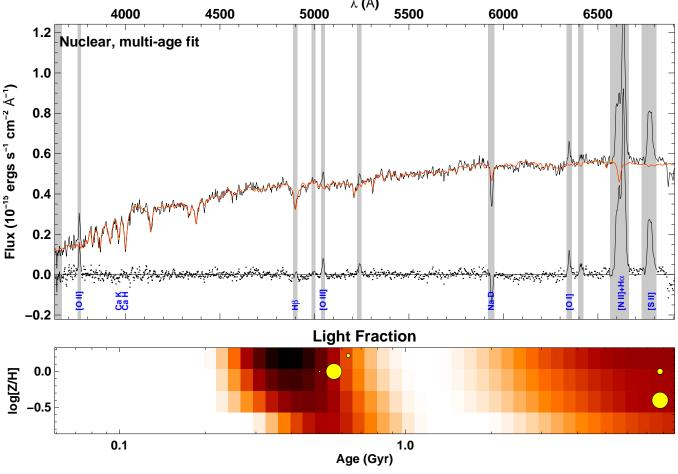


Figure 2. (Top): Nuclear spectra (black) from 3800–6000 Å are overlaid with the stellar model fits from MIUSCAT multiplied by a weighting supplied by pPXF for both bursty (yellow) and continuous (red) modes, using a universal Kroupa Initial Mass Function (Kroupa 2001). Residuals (black points) and masked portions of the spectra (shaded gray) are also included, and well-known lines are identified in blue. The parameters of the nuclear fit did not vary between different libraries (MILES or MIUSCAT; Vazdekis et al. 2010), though did depend on the chosen IMF (see Table 2). (Bottom): The relative age-metallicity weights derived from a pPXF fit to a continuous SF history using a universal Kroupa IMF (controlled by the line regularization weighting given through the REGUL keyword in pPXF; Cappellari & Emsellem 2004) for the spectrum. The redscale represents a linear light fraction weighting, with darker regions tending to have higher weights. The results of a bursty SF history light fraction weights are shown as yellow points (of which there are 6), with their size representing the relative contribution of each age and metallicity to the fit. Light fraction was derived using the V-band mass-to-light ratio for each metallicity and age bin using the universal Kroupa IMF.

able in Moustakas & Kennicutt (2006). The spectral range of these observations allows for a more robust determination of stellar populations by providing a much larger set of Balmer absorption lines than the SAURON observations, which only include $H\beta$.

3. METHODS & ANALYSIS

3.1. The stellar composition of NGC 1266

To determine the age composition of stars within NGC 1266, we used the spectra originally published in Moustakas & Kennicutt (2006). We masked emission lines known to be part of the shock from Davis et al. (2012) at [O II] $\lambda 3727$, [O III] $\lambda 5007$, H α , H β , [N II] $\lambda 6583$ and [S II] $\lambda 6716$, as well as visible Na D absorption and a sky-line ($\lambda 5577$). We then used the Penalized Pixel-Fitting (pPXF) IDL procedure (Cappellari & Emsellem 2004) to fit a set of stellar population templates from the MIUSCAT library (Vazdekis et al. 2012), which is an update on the original MILES library (Falcón-Barroso et al. 2011), spanning -0.71 < [Z/H] < +0.20 linearly in metallicity and loga-

rithmically spanning 63 Myr to 17.8 Gyr logarithmically in age (Vazdekis et al. 2010). Four Initial Mass Functions (IMFs) were used to derive the differences in fractions across IMF choices, including Unimodal (Salpeter 1955), Bimodal (Vazdekis et al. 2010), and finally universal Kroupa and revised Kroupa (Kroupa 2001). The spectra fits were also done with pPXF using the MILES library (Falcón-Barroso et al. 2011), in order to check the efficacy of the models and search for large diversions between model fits, with similarly selected [Z/H] and age parameters. The MILES models derived equivalent mass fractions in each IMF as found by the MIUS-CAT models.

In order to gauge the different possible star formation histories that could be present in NGC 1266, pPXF was run with two different assumptions. The first assumption is that NGC 1266 has had a monolithic star formation history, leading to a much smoother stellar population weight distribution, which was created using line regularization (setting the REGUL parameter in pPXF; Cappellari & Emsellem 2004). Setting a nonzero REGUL keyword has the effect of pushing

Mass

fraction

0.93

0.92

0.91

0.93

0.92

0.93

0.93

0.94

0.88

0.88

	NGC 1200 stenai population weights								
Total age distributions (pPXF, MIUSCAT)									
		Light	Mass		Light				
Kroupa Universal		fraction	fraction		fraction				
Nuclear	< 2 Gyr	0.49	0.07	> 10 Gyr	0.51				
Integrated	$< 2 \mathrm{Gyr}$	0.41	0.08	> 10 Gyr	0.59				
Kroupa Revise	ed								
Nuclear	< 2 Gyr	0.54	0.09	> 10 Gyr	0.46				
Integrated	< 2 Gyr	0.40	0.07	> 10 Gyr	0.60				
Unimodal (Sal	peter)								
Nuclear	< 2 Gyr	0.51	0.08	> 10 Gyr	0.49				
Integrated	< 2 Gyr	0.40	0.07	> 10 Gyr	0.60				

0.07

0.06

0.12

0.12

Table 2 NGC 1266 stellar population weights

The total normalized stellar contributions broken up into "young" (< 2 Gyr) and "old" (> 10 Gyr) age bins for the nuclear and integrated spectra for NGC 1266, with both mass fractions and luminosity fractions listed, fit to MIUSCAT templates assuming 4 different IMFs (listed above). Although both spectra have young populations, it is clear that the stellar population in the nucleus has a larger fraction of young stars, as compared with the integrated spectrum. The non-negligible fraction of young stars in NGC 1266 is independent of IMF choice. The results from a K+A fit are also included, showing that when restricted to 2 templates, NGC 1266 would be classified as a post-starburst system by Ouintero et al. (2004).

0.50

0.36

0.85

a star formation history toward a more linear shape in age and Z space, and effectively providing the smoothest fit among the many degenerate solutions that fit the data equally well. This linearization is also able to allow us to explore the degeneracy amongst the various stellar population models. The second was assuming a bursty star formation history (setting REGUL = 0), which the multiple young subcomponents of NGC 1266 seem to point to. Both sets of assumptions create a bimodal stellar distribution, and both the bursty and smoothly varying star formation histories produced the same light fraction for young vs. old stars when fit with the MIUSCAT models. Figures 1 and 2 show both the flux-calibrated long-slit spectra, the MIUSCAT universal Kroupa model fits as well as the light fraction weighting given to the component stellar ages and metallicities fitted by pPXF. These figures indicate that the distribution of models appears to be bimodal, with a "young" (< 2 Gyr) and "old" (> 10 Gyr) stellar population. As there is degeneracy in the > 10 Gyr stellar population models, the weighting of stellar models are driven toward the edge of the distribution in NGC 1266, which has long been known to host (at least in part) a large mass of old stars. Although we are unable to pinpoint exactly the metallicity and age of the "older" stellar population, pPXF is able to provide a good estimate of the relative light contributions to the spectra. Table 2 summarizes the results of fitting the integrated and nuclear spectra to the MIUSCAT models with four IMF choices. The mass fractions were derived based on the output weights from the bursty star formation (REGUL=0) models, and light fractions were derived based on the mass-to-light ratios in V-band derived directly from the IMFs used. Finally, a classical A/K fit was also run, limiting pPXF to two templates, solar metallicity A (0.3 Gyr) and K (10.0 Gyr) templates, derived from the MIUSCAT Kroupa universal IMF set of stellar population

< 2 Gyr

< 2 Gyr

A (0.3 Gyr)

A (0.3 Gyr)

Total A and K-star distributions (K+A only)

Nuclear Integrated

Nuclear

Nuclear

Integrated

Bimodal

Integrated

In order to run a classical K+A analysis, first described in Dressler & Gunn (1983), and later in Quintero et al. (2004), we constrained the models available to pPXF to A-star (0.3 Gyr) and K-star (10.0 Gyr) models with solar metallicity

([Z/H] = 0.0). The inferred contribution of young stars to the spectrum is larger when we limit our models to K+A models (see Table 2). We find that the A-star mass contribution to all spectra is $\approx 10\%$, with 68–85% of the light originating from the A-stars. The classical K+A fitting seems to have slightly overestimated the total contribution of young stars within the NGC 1266 spectrum. It is possible that constraining fits to these templates in other post-starburst searches might have overestimated the total contribution of young stars as well.

0.50

0.64

0.15

> 10 Gyr

> 10 Gyr

K (10 Gyr)

K (10 Gyr)

Using the MIUSCAT results from Figures 1 and 2, the average age of the "young" stellar population is approximately 0.8 Gyr in the outer regions and ≈ 0.5 Gyr in the nucleus, which is older than an A-star, but still much younger than the "old" stellar population. It is possible that constraining fits to just these two templates is far too simplistic in understanding the star formation history (and possibly post-starburst phase) for galaxies.

Future work utilizing broadband HST imaging to create a high-resolution multicolor map of NGC 1266, in conjunction with SED modeling of stellar populations (da Cunha, Charlot & Elbaz 2008), will be able to create a map of the star formation history within the galaxy, thus providing a much more detailed look at the way in which star formation has shut down throughout the disk of NGC 1266. New, deep, high-resolution data will be capable of tracing star-forming regions in the molecular disk as well as the environment surrounding the central AGN.

3.2. Spatial distribution of SF

Because of the compact nature of the molecular gas, we examine the comparative extent of both current and recent star formation to infer the progression of the star formation in NGC 1266. The molecular gas not involved in an outflow is concentrated in a central disk of radius < 250 pc (Alatalo et al. 2011), so any current or future star formation activity must be concentrated within this radius.

In contrast, young stellar populations, as traced by stellar absorption line strengths (Fig. 3; McDermid et al., in prep),

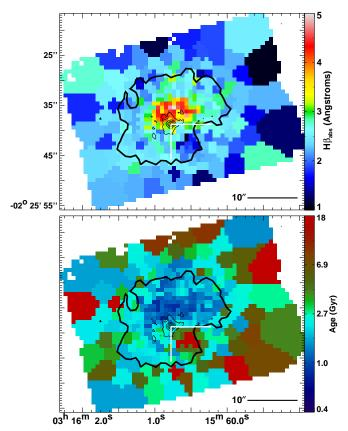


Figure 3. (Top): SAURON map of the $H\beta$ absorption. All absorption measurements plotted have EW > 1.4 Å, indicating young stars. Overlaid are both the $3\hat{\sigma}$ UV boundary (outermost contour) and the CO(1–0) image from Fig. 4 (inner contours). (Bottom): SAURON SSP model age of the stars within NGC 1266 (McDermid et al. 2014, in prep), in logarithmic scale. It is clear from these data that the young stellar population within the galaxy is more extended than the sites of current star formation. The UV image, the ${
m H}eta$ absorption map and the SSP-derived age map show a much larger region of young stars, closer to a few kpc, than the molecular gas, likely indicating that star formation has migrated inward. It is of note that the H β absorption along the axis of the outflow (approximately to the southeast of the CO emission) could be filled in by strong ionized gas emission (see Davis et al. 2012). White lines represent the approximate vertices of the outflow defined by the obscuration seen in the HST B-band image (Nyland et al 2013), and are places where strong shock emission are found in Davis et al. (2012). The correspondence between the lack of $H\beta$ absorption and placement of the outflow vertex argues that these decrements are likely due to extinction, rather than an intrinsic asymmetry in the young stellar populations.

are found throughout the SAURON field-of-view $(40''=6~\rm kpc)$. A map of the SSP-equivalent ages in NGC 1266 indicates that the youngest stellar populations are concentrated towards the center of the galaxy, particularly within the central 5–6"(the central kpc; Figure 3). The measured single stellar population ages range from approximately 1.1 Gyr in the central kpc to about 2 Gyr at larger radii, agreeing well with the pPXF fit to the Moustakas & Kennicutt (2006) spectrum discussed in §3.1. These SSP ages represent a luminosity-weighted combination of young and old stellar populations, so the actual ages of the young stellar populations cannot be directly determined. The UV emission, known to trace young (as opposed to nascent) stars (Kennicutt 1998) also shows that there are young stars over a larger scale than the molecular gas (see Fig. 4), out to a radius of 2 kpc.

The combined stellar population data and star formation tracers paint an intriguing picture of NGC 1266. Less than 1 Gyr ago, star formation was occurring on large scales (≥ 6 kpc, the edge of the SAURON field-of-view). However, any

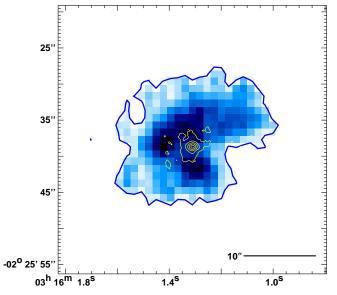


Figure 4. Swift UVOT UV image (bluescale), with the 3σ boundary appearing as a blue contour, overlaid with the CO(1-0) integrated intensity map (moment(); yellow contours). The UV image indicates the region which contains young (but not nascent) stars, compared to the current location of the molecular gas. The total extent of the CO is ≈ 250 pc, with the most compact molecular gas located only in the central 100 pc (Alatalo et al. 2011). The young stars, as traced by the UV, are more extended, up to 12'', or 2 kpc.

ongoing or future star formation will be fueled by the available molecular gas and thus only occur in the central 250 pc. In NGC 1266, we may be observing an object just as it is transitioning into a post-starburst phase, in which widespread star formation has ceased over the course of $\lesssim 1$ Gyr. Central star formation is expected to be suppressed rapidly (< 100 Myr; Alatalo et al. 2011) in the center of NGC 1266, corresponding with the ignition of the AGN.

3.3. Star formation history of NGC 1266

In order to determine whether NGC 1266 would classically be considered a post-starburst galaxy, we followed the definition of Quintero et al. (2004), that K+A galaxies have A/K light fraction ratios $\gtrsim 0.2$. The A/K fraction for the nucleus of NGC 1266 is 5.7 (it is 2.1 for the integrated spectrum). NGC 1266 would thus be classified as a post-starburst, confirmed by the fraction of < 2 Gyr stars from the multicomponent stellar population fit.

The post-starburst classification requires both a young stellar population and a reduction of current SF. The nucleus of NGC 1266 has an A/K stellar ratio that satisfies the poststarburst condition, and the spatial distribution of young stars compared to the molecular gas show that the sites of current SF have changed drastically, with a 2 kpc SF disk in the past to a > 100pc disk presently. Although the evidence supports the suggestion that NGC 1266 is transitioning to a post-starburst system, the presence of strong $H\alpha$ emission would likely disqualify NGC 1266 from being classified as a K+A galaxy in a standard post-starburst search, since copious $H\alpha$ emission is typically associated with current SF. However, Davis et al. (2012) showed that the ionized emission in NGC 1266, in particular when investigating the resolved $\log([O III]\lambda 5007/H\beta)$ vs log([S II] λ 6717, 6731/H α) diagnostic lies in the LINER region of Kewley et al. (2006), and so cannot be primarily from star formation.

The Integral-Field Unit (IFU) spectra from SAURON and the GMOS IFU on the Gemini North telescope presented in




Figure 5. (Left): 3-panel figure showing the calibrated emission from HST WFC3. The bluescale image corresponds to the Y band, the greenscale image corresponds to the J band, and the redscale image corresponds to the H band. (Right): 3-color image constructed from the Y, J and H bands corresponding to B, G and R respectively. The near-IR bands from HST show that there is an underlying spiral structure in the galaxy, previously un-discovered from ground-based observations. The spiral structure seen here appears to be dynamical in nature, meaning induced by tidal torques, rather than the consumption of gas, which would create a more blue color to the spirals.

Davis et al. (2012) revealed $H\alpha$, $H\beta$, [O III], [O II], [N II] and [S II] emission within the central 2 kpc of the galaxy. Spatial maps, line ratios and the high velocities of the ionized gas emission were all most consistent with a shock origin, and Davis et al. (2012) argued that the majority of $H\alpha$ emission seen in NGC 1266 is not due to H II regions from SF but instead arises from shocks.

Secular processes alone, such as stellar mass-loss, will most likely not be able to significantly replenish the depleted cold gas over a short timescale and ignite any significant level of SF. This brings to light the possibility that classic searches for post-starburst galaxies are missing some exciting specimens: those in which an AGN is actively expelling molecular gas. If NGC 1266 is any indication, systematic searches for post-starburst galaxies should not a priori reject all galaxies with strong ${\rm H}\alpha$ emission. Instead, such searches should consider ratios of various ionized gas emission lines and search for indications that the emission is due to shocks rather than SF.

Given the typical timescale during which a post-starburst galaxy is detectable as such (1 Gyr; Quintero et al. 2004), $\sim 10\%$ of the post-starburst population could be in the process of an NGC 1266-like molecular gas expulsion (assuming a < 100 Myr timescale for this event; Alatalo et al. 2011). A significant fraction of these post-starburst galaxies with outflows would be rejected from standard searches due to the presence of $H\alpha$ emission from shocks. Because the current state of NGC 1266 represents such an important stage in a galaxy's evolution from actively star-forming to quiescent, it is essential that we modify post-starburst search routines to include NGC 1266-like objects.

4. DISCUSSION

4.1. The connection between the post-starburst and the molecular gas in the center

Now that it has been established that NGC 1266 hosts a large amount of molecular gas, with a non-negligible fraction of that outflowing molecular gas (Alatalo et al. 2011), as well as a post-starburst stellar population, the natural next step is examining the connection between these two properties. Many authors have suggested a causal link between the AGN and the quenched SF (Hopkins et al. 2005; Nesvadba et al. 2008; Cano-Díaz. 2012), with the AGN and its outflow directly quenching the SF seen in galactic disks. Although ongoing AGN feedback may be able to disrupt SF in the nucleus of NGC 1266 (Alatalo et al. 2011; Davis et al. 2012; Nyland et al 2013), evidence that the current level of AGN feedback is responsible for the decline in SF on the 2 kpc scales of the stellar disk is currently lacking. Alatalo et al. (2011) and Davis et al. (2012) demonstrate that the timescale which the AGN has been impacting the gas is about 3 Myr, about two orders of magnitude smaller than the age of the stars in the post-starburst disk. The short timescale of current AGN activity and post-starburst timescale simply do not agree.

Observations from green valley SDSS galaxies offer another possible explanation. In SDSS, Schawinski et al. (2007) observe that galaxies with AGNs in the green valley appear to have had its most recent SF episode between 100 Myr and 1 Gyr prior, which seems to be what we observe in NGC 1266. Assuming that the 1 kpc post-starburst disk were just subcritical at the time of the minor merger, it is possible that the gravitational torques from the dwarf galaxy would be able to

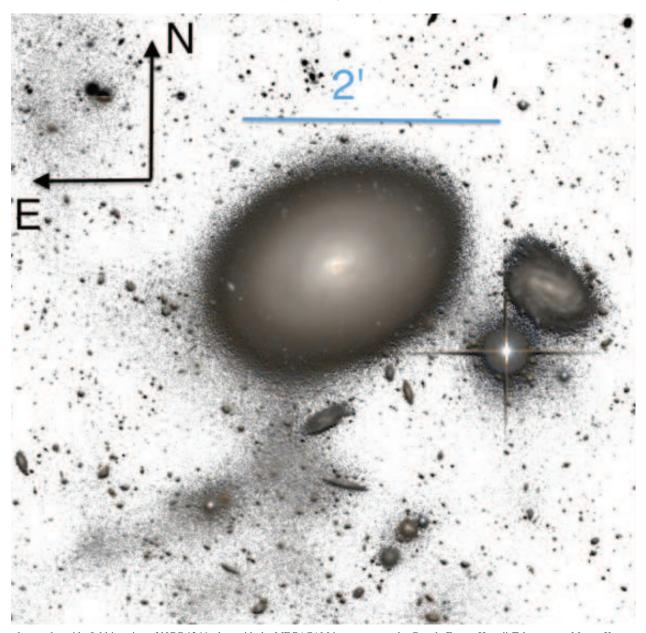


Figure 6. g and r wide-field imaging of NGC 1266 taken with the MEGACAM instrument on the Canada-France-Hawaii Telescope on Mauna Kea as part of the MATLAS survey (Duc et al. 2011; Paudel et al. 2013). The image shown has a limiting surface brightness of 28.5 mag arcsec⁻². Field of view is $5'.4 \times 5'.4$ (or 47×47 kpc²). There are possibly faint tidal streams seen below and to the left of the galaxy due to material from a disrupted dwarf, but it is clear from these data that there is no sign of a major interaction in the past Gyr. The large-scale feature seen to the south is likely part of a large Galactic cirrus complex. Spectroscopy of the spiral galaxy to the east shows it to be in projection in the background (J. Silverman, private communication).

trigger a starburst, while simultaneously funneling the molecular gas into the nucleus. From Cappellari et al. (2013), the total stellar mass within a 1 kpc radius is $\approx 3.9 \times 10^9~M_{\odot}$. The young mass fraction from the integrated spectral pPXF fit, assuming the Kroupa universal IMF is 8%. This means that there are a total post-starburst stellar mass of $\approx 3.1 \times 10^8~M_{\odot}$. The current mass of molecular gas in the system $(1.7 \times 10^9~M_{\odot};$ Alatalo et al. 2011) is a factor of 5 larger. The light fraction weighting seen in figures 1 and 2 seems to indicate that the young stellar population is older (about 0.8 Gyr) at 1 kpc than at 100 pc, indicating that it is possible that the youngest stars are closest to the nucleus. This might mean that instead of the post-starburst being driven directly by the AGN, a dynamical event 500 Myr ago was responsible both for the post-starburst population seen today, as well as driving the molec-

ular gas into the nucleus, which is currently being impacted by the AGN.

4.2. Triggering gas inflow to the nucleus

The most common trigger invoked when discussing SF quenching is a major merger, but in NGC 1266 this scenario is highly unlikely. NGC 1266 does not show evidence of a major merger, either kinematically or morphologically. The stellar kinematics of NGC 1266 were mapped as part of the ATLAS^{3D} project (Krajnović et al. 2011), and are undisturbed. Near-IR (*Y-J-H*) images of NGC 1266 from the HST do not show any significant morphological disturbance, as one would expect from a major merger, although they do show a weak stellar spiral (Fig. 5). The lack of morphological and kinematic disturbances places a constraint on the possi-

ble triggers for the post-starburst, eliminating major mergers (those with a mass ratio of more than \approx 9:1; Lotz et al. 2010) within the last 1 Gyr.

On the other hand, mild gravitational encounters are capable of exciting long-lived ($\gtrsim 1$ Gyr) spirals (Chang & Chakrabarti 2011; Struck et al. 2011), similar to the spiral imprint seen in Fig. 5. Chang & Chakrabarti (2011) show that a perturbing companion as small as 1:100 is capable of creating the spiral pattern seen, though Struck et al. (2011) argue that the encounter should be at least a 1:10 mass ratio, which also has the added benefit that it is capable of driving the molecular gas into the center (Mihos & Hernquist 1994; Chang 2008; Struck et al. 2011). High-sensitivity, wide-field MEGACAM g and r imaging of NGC 1266 are presented in Fig. 6. The MEGACAM image was taken as part of the MATLAS survey². The acquisition and analysis of the MATLAS galaxies is identical to that described for the New Generation Virgo Survey (NGVS; Ferrarese et al. 2012) described by Paudel et al. (2013) for NGC 4216. Figure 6 seems to exhibit a weak tidal stream seen southwest of the galaxy, which could very well be the remnants of a disrupted dwarf galaxy, as well as is able to trace the spiral structure seen in Fig. 5 to larger radii, being visible at least 10 kpc from the center. It is therefore possible that the spiral structure seen in Fig. 5 and the faint tidal tail in Fig. 6 could be imprints of a minor merger event that triggered the post-starburst and shepherded the remaining molecular gas into the center of NGC 1266 about 500 Myr ago.

If both the post-starburst and the nuclear gas are indeed connected by a common trigger, then we must explain why the molecular gas still remains in the nucleus, when one event occured in the past 1/2 Gyr and the AGN outflow has only existed for the past 2.6 Myr (Alatalo et al. 2011). One can imagine that there might be a lag time between the ignition of the AGN and the funneling of gas into the nucleus, with many suggested mechanisms able to stall the AGN. One hypothesis is that the transport of gas from large radii forces the gas to assume some distribution in angular momentum, i.e., the stochastic model of AGN fueling (King & Pringle 2007; Nayakshin & King 2007). Another possibility is that cloud-cloud collisions are enhanced at small radii as initially suggested by Shlosman et al. (1990). A radiation pressure supported disk has also been suggested by Thompson et al. (2005) (see the discussion in Chang 2008). Another option is bottlenecking: competition of fuel between SF and BH, whose mechanism for fueling at the pc-level scales is likely internal instabilities (Alexander & Hickox 2012). Despite the reconciliability of the AGN ignition time and the post-starburst event, the fact that the molecular gas has survived 500 Myr without being completely turned into stars requires further thought.

4.3. Sustainability of the nuclear molecular gas

Assuming the "normal" star formation efficiency calculated in Leroy et al. (2008) of $5.25 \times 10^{-10}~\rm yr^{-1}$, we would expect NGC 1266 to form at least $10^9~\rm M_{\odot}$ worth of stars within 500 Myr, thus exhausting most of the remaining $\rm H_2$ fuel. Given that the surface density of the nuclear gas (2.7 \times $10^4~\rm M_{\odot}$ pc $^{-2}$; Alatalo et al. 2011) is larger than in a normal galaxy by over two orders of magnitude, we in fact would expect that NGC 1266 would have exhausted its nuclear fuel even more efficiently if it had been sitting at this density within

100 pc of the nucleus for the past 500 Myr. Stalling SF in the hypercompact molecular disk would therefore require an injection of energy designed to keep the disk stable against gravitational collapse to explain the gas disk's sustained existence. There seems to be evidence of a population of just such sources, with largely suppressed SF rates: radio galaxies (Okuda et al. 2005; Ogle et al. 2007; Papadopoulos et al. 2008; Ogle et al. 2010; Nesvadba et al. 2010; Guillard et al. 2012). Nesvadba et al. (2010) show that radio galaxies as a group are inefficient starformers, with efficiencies 10-50 times smaller than in normal galaxies. They go on to hypothesize that the turbulent kinetic energy injection from the radio jet is able to stall star formation in the molecular gas for $\approx 10^8$ yr (as compared to the radio jet time, of $\approx 10^7$ yr). This orderof-magnitude difference in timescales is explained through a cascading deposition of turbulent energy from large scales to small scales, originally suggested for the shocked region of Stephan's Quintet by Guillard et al. (2009). This would allow the molecular gas in the nucleus to remain SF inefficient for $\gtrsim 100$ Myr timescales, if ignition and momentum transfer of the radio jet occurs periodically.

Recent Very Long Baseline Array (VLBA) findings of Nyland et al (2013) show that NGC 1266 has a compact radio source, attributed most likely to the AGN. The radio lobes originally described in Baan & Klöckner (2006) are suggested as being part of a radio jet in Alatalo et al. (2011), Davis et al. (2012) and Nyland et al (2013). This could mean that NGC 1266 is a radio galaxy whose jet just turned on (about 3 Myr ago; Alatalo et al. 2011). Schoenmakers et al. (2000) have shown that many radio jets in galaxies are cyclical phenomena, fading about $\sim 10^7$ yr after the initial jet creation. This would mean that the radio jet is able to impact the molecular gas ~ 10 times longer than it is visible. It is therefore possible that the radio jet in NGC 1266 could be a cyclical phenomenon, leaving an impact on the SF in molecular disk without the outward signs of radio synchrotron lobes (which have already faded). In fact, a 365 MHz radio survey conducted by Douglas et al. (1996) indicates that NGC 1266 appears to have be double lobed structure, 25'' (or ≈ 4 kpc) in size, at least twice as large as the 1.4 GHz-detected radio jets (Alatalo et al. 2011; Nyland et al 2013). This conclusion was reached by fitting the interferometric data to a model, therefore it is important to confirm the existence of the low frequency double-lobed jet through radio imaging.

If the radio jet feedback seen in NGC 1266 is indeed cyclical, then gas is currently being heated and deposited into the galactic halo, which is commonly seen in galaxy clusters and groups (Gitti et al. 2011, and references therein). In most cases where X-ray bubbles are seen, the gas is being deposited into the media of either a group or a cluster. NGC 1266 appears to be isolated (Cappellari et al. 2011b), and therefore does not have access to the combined gravitational potential of many nearby neighbors. Boroson et al. (2011) do confirm that hot gas haloes are present around isolated (and less massive) galaxies, but at a much lower luminosity. This is likely because much of the gas is able to escape the gravitational potential of the galaxy, and therefore would be unavailable for future recycling. One conclusive way to confirm whether or not the SF quenching episode is due to this cyclical AGN feedback mechanism is with deep X-ray and low frequency radio observations to search for fossil shells from previous episodes, noting the 365 MHz interferometric data provide compelling evidence that this may be the case for NGC 1266.

It is also possible that these two events: the 500 Myr old

² http://irfu.cea.fr/Projets/matlas/

10 K. Alatalo et al.

post-starburst and the current expulsion of the molecular gas, are not related at all. If this is the case, there are many scenarios that are able to explain the post-starburst event, including the previously discussed gravitational encounter, or possibly an AGN event similar to what is hypothesized in Cano-Díaz. (2012), that the AGN in the system is directly creating the post-starburst. The nuclear molecular gas, on the other hand, remains very difficult to explain, as a minor merger capable of depositing all $1.7 \times 10^9 \ M_{\odot}$ of gas into the center would have to be at least a 5:1 ratio, and have deposited its gas less than a couple dynamical times ago, which should mean leaving sufficient evidence behind. Instead, there is little evidence of this, both from the lack of H I emission (Alatalo et al. 2011; Nyland et al 2013)) as well as the lack of prominent tidal features (Fig. 6).

Given the observational evidence, it seems the current favored explanation for the current state of molecular gas is that a gravitational encounter 500 Myr ago was able to drive the molecular gas into the nucleus, prompting first a starburst, then quenching star formation within the 1 kpc disk. The spiral structure seen in Figs. 5 and 6 supports this picture. The torques also caused the molecular gas to funnel into the nucleus, where the AGN was able to inhibit its ability to form stars, through the injection of turbulence from the radio jets.

5. SUMMARY AND CONCLUSIONS

We report new observations of NGC 1266, a local example of an AGN-driven molecular outflow and candidate for AGN-driven SF quenching.

An investigation of the spatial distribution of young stars using the *Swift* UVOT *UV* band as well as SAURON stellar absorption and age maps, compared with the molecular gas distribution, shows that the sites of current star formation are far more compact than the regions containing young stars. This points to an outward-in cessation of star formation within the galaxy and suggests that NGC 1266 might be transitioning into a post-starburst object.

We also performed a stellar population analysis of NGC 1266 utilizing the spectra from Moustakas & Kennicutt (2006). The absorption features in the nucleus of NGC 1266 indicate the presence of a non-negligible fraction of < 1 Gyraged stars. The model-derived A/K fraction of NGC 1266 of 2.1 would lead it to be classified as post-starburst in SDSS, but previous studies have likely failed to recognize the poststarburst nature of NGC 1266 due to the presence of strong ionized gas emission. However, as Davis et al. (2012) demonstrated, the ionized gas in NGC 1266 is most likely the result of shocks associated with the outflow rather than SF. NGC 1266-like post-starbursts may be rejected by standard post-starburst searches due to the presence of the ionized gas emission, and it is therefore imperative to expand the search for post-starburst candidates to include galaxies with shocklike line ratios.

The post-starburst stellar population within NGC 1266 sets a timescale for the quenching event of ≈ 500 Myr ago, which seems to indicate that current AGN activity cannot be directly responsible for the cessation of SF in the 2-kpc disk. Instead, it is possible that a gravitational encounter, which excited spirals within the galaxy, was able to drive the molecular gas into the center, thus quenching any possible SF outside of $\approx 100 \mathrm{pc}$ of the nucleus. Recent studies of radio galaxies seem to indicate that the AGN then might be able to prevent the nuclear molecular gas from forming stars by injecting turbulent kinetic energy via a periodical ignition of the radio jet.

Acknowledgments: KA would like to thank Carl Heiles. Phil Appleton and Joan Wrobel for many useful discussions and input, as well as John Moustakas for access to the most up-to-date version of the long-slit spectra. KA would also like to thank the anonymous referee for prompt replies and insightful suggestions that have vastly improved the paper. The research of KA is supported by the NSF grant AST-0838258 and by NASA grant HST-GO-12526. KA was also partially supported by funding through Herschel, a European Space Agency Cornerstone Mission with significant participation by NASA, through an award issued by JPL/Caltech. KN is supported by NSF grant 1109803. SLC was supported by ALMA-CONICYT program 31110020. PS is an NWO/Veni fellow. RMMcD is supported by the Gemini Observatory, which is operated by the Association of Universities for Research in Astronomy, Inc., on behalf of the international Gemini partnership of Argentina, Australia, Brazil, Canada, Chile, the United Kingdom and the United States of America. RLD and MB are supported by the rolling grants Astrophysics at Oxford PP/E001114/1 and ST/H002456/1 from the UK Research Councils. RLD acknowledges travel and computer grants from Christ Church, Oxford and support from the Royal Society in the form of a Wolfson Merit Award 502011.K502/jd. TN acknowledges support from the DFG Cluster of Excellence: Origin and Structure of the Universe. Based on observations made with the NASA/ESA Hubble Space Telescope, obtained from the Space Telescope Science Institute, which is operated by the Association of Universities for Research in Astronomy, Inc., under NASA contract NAS 5-26555. These observations are associated with program #12526. This work has made use of the tools and services available through the HEASARC online service, which is operated by the Goddard Space Flight Center for NASA. We acknowledge the use of public data from the Swift data archive.

REFERENCES

Aalto, S., et al. 2012, A&A, 537, 44 Aalto, S., et al. 2012, A&A, 546, 68 Alatalo, K., et al. 2011, ApJ, 735, 88 Alexander, D. M., & Hickox, R. C. 2012, New Astronomy Reviews, 56, 93 Baan, W. & Klöckner, H. R. 2006, A&A, 449, 559 Bacon, R., et al. 2001, MNRAS, 326, 23 Baldry, I. K. et al. 2004, ApJ, 600, 681 Bekki, K. 1998, ApJ, 502, L133 Bekki, K., Couch, W. J., & Shioya, Y. 2002, ApJ, 577, 651 Bell, E. F., et al. 2004, ApJ, 608, 752 Bîrzan, L., et al. 2008, ApJ, 686, 859 Bohlin, R. C., Savage, B. D., & Drake, J. F. 1978, ApJ, 224, 132 Boroson, B., Kim, D.-W. & Fabbiano, G. 2011, ApJ, 729, 12 Boselli, A., & Gavazzi, G. 2006, PASP, 118, 517 Breeveld, A. A., et al. 2010, MNRAS, 406, 1687 Cales, S. L., et al., 2011, ApJ, 741, 106 Cano-Díaz, M., et al. 2012, A&A, 537, 8 Cappellari, M. 2002, MNRAS, 333, 400 Cappellari, M., & Copin, Y. 2003, MNRAS, 342, 345 Cappellari, M., & Emsellem, E. 2004, PASP, 116, 138 Cappellari, M., et al. 2011a, MNRAS, 413, 813 Cappellari, M., et al. 2011b, MNRAS, 416, 1680 Cappellari, M., et al. 2013, MNRAS, 432, 1709 Cardelli, J. A., Clayton, G. C., & Mathis, J. S. 1989, ApJ, 345,245 Chang, P. 2008, ApJ, 684, 236 Chang, P., & Chakrabarti, S. 2011, MNRAS, 416, 618 Ciotti, L. & Ostriker, J. P. 2007, ApJ, 665, 1038 Ciotti, L., Ostriker, J. P. & Proga, D. 2010, ApJ, 717, 708 Croton, D. J., et al. 2006, MNRAS, 365, 11 da Cunha, E., Charlot, S. & Elbaz, D. 2008, MNRAS, 388, 1595

Dame, T. M., Hartmann, D., & Thaddeus, P. 2001, ApJ, 547, 792

Das, M., et al. 2005, ApJ, 629, 757

Davis, T. A. et al. 2012, MNRAS, 426, 1574

Debuhr, J., et al. 2012, MNRAS, 420, 2221

Douglas, J. N., Bash, F. N., Bozyan, F. A., Torrence, G. W. & Wolfe, C. 1996, AJ, 111, 1945

Dressler, A., & Gunn, J. E. 1983, ApJ, 270, 7

Duc, P.-A., et al. 2011, MNRAS, 417, 863

Evrard, A. E. 1991, MNRAS, 248, 8

Faber, S. M., et al. 2007, ApJ, 665, 265

Falkenberg, M. A., Kotulla, R., & Fritze, U. 2009, MNRAS, 397, 1940

Falcón-Barroso, J., et al. 2011, A&A, 532, 95

Ferrarese, L., et al. 2012, ApJS, 200, 4 Feruglio, C., et al. 2010, A&A, 518, L155

Fischer, J., et al. 2010, A&A, 518, L41

Fujita, Y. 1998, ApJ, 509, 587

Gitti, M., Brighenti, F. & McNamara, B. R. 2011, Advances in Astronomy, 2012, 950641

Goto, T. 2005, MNRAS, 357, 937

Guillard, P., Boulanger, F., Pineau des Forêts, G. & Appleton, P. N. 2009, A&A, 502, 515

Guillard, P., et al. 2012, ApJ, 747, 95

Hopkins, P. F., et al. 2005, ApJ, 630, 705

Hota, A., et al. 2012, MNRAS, 422, 38

Icke, V. 1985, A&A, 144, 115

Kennicutt, R. C. 1992, ApJS, 79, 255

Kennicutt, R. C. 1998, ARA&A, 36, 189

Kennicutt, R. C., et al. 2003, PASP, 115, 928

Kewley, L. J., Groves, B., Kauffmann, G. & Heckman, T. 2006, MNRAS, 372, 961

King, A. R., & Pringle, J. E. 2007, MNRAS, 377, L2

Krajnović, D., et al. 2011, MNRAS, 414, 2923

Kroupa, P. 2001, MNRAS, 322, 231

Leroy, A. K., et al. 2008, AJ, 136, 2782

Lotz, J. M., Johnsson, P., Cox, T. J., & Primack, J. R. 2010, MNRAS, 404,

Martig, M., Bournaud, F., Teyssier, R., Dekel, A. 2009, ApJ, 707, 250

Matsushita, S., Muller, S. & Lim, J. 2007, A&A, 468, 49

Mihos, J. C. & Hernquist, L. 1994, ApJ, 425, L13

Mihos, J. C. 1995, ApJ, 438, L75

Moore, B., Katz, N., Lake, G., Dressler, A., & Oemler, A. 1996, Nature,

Morganti, R. et al. 2006, MNRAS, 371, 157

Moustakas, J. & Kennicutt, R. C. 2006, ApJS, 164, 81

Murray, N., Quataert, E., & Thompson, T. A. 2005, ApJ, 618, 569

Nayakshin, S. & King, A. 2007, arXiv:0705.1686

Nesvadba, N. P. H., et al. 2008, A&A, 491, 407

Nesvadba, N. P. H., et al. 2010, A&A, 521, A65

Nyland, K. E., et al. 2013, ApJ accepted (arXiv:1310.7588)

Ogle, P., Antonucci, R., Appleton, P. N. & Whysong, D. 2007, ApJ, 668,

Ogle, P., et al. 2010, ApJ, 724, 1193

Okuda, T., Kohno, K., Iguchi, S. & Nakanishi, K. 2005, ApJ, 620, 673

Ostriker, J. P. & Peebles, P. J. E. 1973, ApJ, 186, 467

Papadopoulos, P. P., Kovacs, A., Evans, A. S. & Barthel, P. 2008, A&A, 491, 483

Paudel, S., et al. 2013, ApJ, 767, 133

Quintero, A. D., et al. 2004, ApJ, 602, 190

Roming, P. W. A., et al. 2005, Space Sci. Rev., 120, 95

Salpeter, E. E. 1955, ApJ, 121, 161

Sarzi, M., et al. 2006, MNRAS, 366, 1151

Schawinski, K., et al., 2007, MNRAS, 382, 1415

Schoenmakers, A. P., de Bruyn, A. G., Röttering, H. J. A., van der Laan, H., & Kaiser, C. R. 2000, MNRAS, 315, 371

Schoenmakers, A. P. 2001, ASPC, 250, 408

Scott, N., et al. 2013, MNRAS, 432, 1894

Shlosman, I., Frank, J., & Begelman, M. C. 1989, Nature, 338, 45

Shlosman, I., Begelman, M. C., & Frank, J. 1990, Nature, 345, 679

Schultz, G. V., & Wiemer, W. 1975, A&A, 43, 133

Springel, V., Di Matteo, T., Hernquist, L. 2005, MNRAS, 361, 776

Strateva, I., et al. 2001, AJ, 122, 1861

Struck, C., Dobbs, C. L. & Hwang, J.-S. 2011, MNRAS, 414, 2498

Thompson, T. A., Quataert, E., & Murray, N. 2005, ApJ, 630, 167

Vazdekis, A., et al. 2010, MNRAS, 404, 1638

Vazdekis, A., et al. 2012, MNRAS, 424, 157

Verdes-Montenegro, L., Yun, M. S., Williams, B. A., Huchtmeier, W. K.,

Del Olmo, A. & Perea, J. 2001, A&A, 377, 812

Zabludoff, A. I., et al. 1996, ApJ, 466, 104