# Benchmark cool companions: Ages and abundances for the PZ Tel system

J.S. Jenkins<sup>1\*</sup>, Y.V. Pavlenko<sup>2,3</sup>, O. Ivanyuk<sup>2</sup>, J. Gallardo<sup>1</sup>, M.I. Jones<sup>1,4</sup>, A.C. Day-Jones<sup>1</sup>, H.R.A. Jones<sup>3</sup>, M.T. Ruiz<sup>1</sup>, D.J. Pinfield<sup>3</sup> and L. Yakovina<sup>2</sup>

- <sup>1</sup> Departamento de Astronomia, Universidad de Chile, Camino el Observatorio 1515, Las Condes, Santiago, Chile, Casilla 36-D
- <sup>2</sup> Main Astronomical Observatory, Academy of Sciences of Ukraine, Golosiiv Woods, Kyiv-127, 03680 Ukraine
- <sup>3</sup> Center for Astrophysics Research, University of Hertfordshire, College Lane, Hatfield, Herts, UK, AL10 9AB

Submitted January 2011

## ABSTRACT

We present new ages and abundance measurements for the pre-main sequence star PZ Tel. PZ Tel was recently found to host a young and low-mass companion. Such companions, whether they are brown dwarf or planetary, can attain benchmark status by detailed study of the properties of the primary, and then evolutionary and bulk characteristics can be inferred for the companion. Using FEROS spectra we have measured atomic abundances (e.g. Fe and Li) and chromospheric activity for PZ Tel and used these to obtain metallicity and age estimates for the companion. We have also determined the age independently using the latest evolutionary models. We find PZ Tel to be a rapidly rotating  $(v\sin i = 73\pm 5 \,\mathrm{km s^{-1}})$ , approximately solar metallicity star  $(\log N(\text{Fe})=-4.37 \text{ dex or } [\text{Fe/H}]=0.05 \text{ dex})$ . We measure a NLTE lithium abundance of  $\log N(\text{Li})=3.1\pm0.1$  dex, which from depletion models gives rise to an age of  $7^{+4}_{-2}$  Myrs for the system. Our measured chromospheric activity (log $R'_{\rm HK}$  of -4.12) returns an age of 26±2 Myrs, as does fitting pre-main sequence evolutionary tracks  $(\tau_{evol}=22\pm3 \text{ Myrs})$ , both of these are in disagreement with the lithium age. We speculate on reasons for this difference and introduce new models for lithium depletion that incorporate both rotation and magnetic field affects. We also synthesize solar, metal-poor and metal-rich substellar evolutionary models to better determine the bulk properties of PZ Tel B, showing that PZ Tel B is probably more massive than previous estimates, meaning the companion is not a giant exoplanet, even though a planetary-like formation origin can go some way to describing the distribution of benchmark binaries currently known. We show how PZ Tel B compares to other currently known age and metallicity benchmark systems and try to empirically test the effects of dust opacity as a function of metallicity on the near infrared colours of brown dwarfs. Current models suggest that in the near infrared observations are more sensitive to low-mass companions orbiting more metal-rich stars. We also look for trends between infrared photometry and metallicity amongst a growing population of substellar benchmark objects, and identify the need for more data in mass-age-metallicity parameter space.

# Key words:

stars: abundances, stars: activity, stars: chromospheres, stars: low-mass, brown dwarfs, stars: pre-main sequence, stars: planetary systems

## 1 INTRODUCTION

PZ Telescopii (HD174429), more commonly known as PZ Tel, is classed as a G9IV star and is found to be a variable star of the BY Draconis type. The star has been studied by many authors since it is a nearby and bright pre-

<sup>&</sup>lt;sup>4</sup>European Southern Observatory, Casilla 19001, Santiago, Chile

<sup>\*</sup> E-mail: jjenkins@das.uchile.cl

main sequence star. In particular, PZ Tel has been a major focus for work relating to stellar activity and differential rotation (e.g. Bopp & Hearnshaw 1983; Innis et al. 1988; Barnes et al. 2000), it is thought to be part of the  $\beta$  Pictoris Moving Group, hereafter BPMG, (Zuckerman et al. 2001), and it has been shown to host a debris disk of remnant formation material of around 0.3 Lunar-masses that spans a radius of 165 AU, with the inner edge located only 35 AU from the central star (Rebull et al. 2008).

More recently, PZ Tel has been found to be part of a binary system with a low-mass brown dwarf companion (Biller et al. 2010). Biller et al. used the Gemini-NICI adaptive optics system to discover the faint and co-moving companion PZ Tel B and from their analysis of its colours and luminosity, they found it to have a mass of 36±6M<sub>J</sub>, one of the lowest mass binary companions yet detected. Soon after this discovery, Mugrauer et al. (2010) confirmed the existence of PZ Tel B using observations made with the VLT-NACO system. They find a mass for the companion of  $28^{+12}_{-4}M_{\rm J}$ , assuming an age of  $12^{+8}_{-4}Myrs$  and using the evolutionary models of Chabrier et al. (2000) and Baraffe et al. (2002, 2003), in good agreement with the mass found by Biller et al. The physical separation of the pair is found to be  $\sim 16$  AU at present, locating the companion within the inner edge of the debris disk, which was probably cleared out by the formation and evolution of PZ Tel B.

Binary systems that contain a brown dwarf companion and a host star that can give rise to robust evolutionary or physical parameters are very useful tools as calibrators for modeling the physics of substellar atmospheres. Main sequence stars as hosts can provide very precise metallicities for brown dwarf models to benchmark their efforts. Liu et al. (2007) imaged a faint T-dwarf companion to the exoplanet host star HD3651A, allowing a precise metallicity to be assumed for the T-dwarf. However, robust age estimates for field main sequence stars are generally difficult to acquire since the evolutionary tracks tend to converge on the main sequence. Additionally, main sequence field stars tend to be very old, which makes it difficult to image low-mass companions that are even known to exist (see Jenkins et al. 2010). However, a number of surveys are underway to detect more brown dwarf binary companions (see Pinfield et al. 2005), which have led to recent discoveries (Day-Jones et al. 2008; Zhang et al. 2010) including the discovery of the first Tdwarf companion orbiting any white dwarf primary star (Day-Jones et al. 2011).

# 1.1 Planetary Origin?

Another possibility is that PZ Tel B is actually a directly imaged exoplanet. 30% of disk material can be locked up into forming planets (Mordasini et al. 2008). The maximum stable disk mass is given by Md =  $0.1 \times M_{\odot}$ . Therefore, the maximum mass of material that can be processed into forming rocky cores is given by Mz = Percentage of material  $\times$  Md  $\times$  Z  $\times$  (3.3x10<sup>5</sup>). For instance, a solar mass star can contain Mz =  $0.3 \times 0.1 \times 1.0 \times 0.02 \times 3.3x10^5 \simeq 200 M_{\oplus}$  of rocky material that can form planetesimals. However, for PZ Tel A, the disk mass Md would have been  $0.10 \times 1.16 \sim 0.12 M_{\odot}$ , and our metallicity measurement gives rise to a solar Z fraction of  $\sim$ 2%. Inputing these numbers means that the remnant disk around PZ Tel A would have contained

 $0.3 \times 1.2 \times 0.10 \times 0.02 \times 3.3 \text{x} 10^5 \simeq 240 \text{M}_{\oplus}$  of material that could be processed into forming cores. Given that the current PZ Tel debris disk only contains 0.3 Lunar-masses of material, the majority of the mass of metals could have gone into forming a huge core of a few hundred Earth-masses, large enough to form a planet like the observed companion PZ Tel B; or in this case PZ Tel b.

This scenario is in agreement with the latest population synthesis models (Mordasini et al. 2009) where very massive planets (20-40  $\rm M_{J}$  or so) can form through core accretion, but only in a handful of cases. Sahlmann et al. (2010) also suggest the dividing line between massive planetary companions and brown dwarf companions resides in the range between 25–45  $\rm M_{J}$ 's. The current mass estimates for the PZ Tel companion would place it well within this region. It stands to reason therefore that the PZ Tel system could be the first system where we have directly imaged one of these new extreme-Jovian planets.

#### 2 OBSERVATIONS AND METHODOLOGY

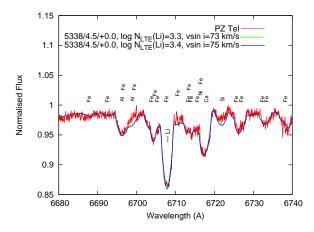
#### 2.1 FEROS Spectra

Two PZ Tel spectra were observed using the Fibre-fed Extended Range Optical Spectrograph (FEROS; Kaufer et al. 1999) on the MPG/ESO - 2.2m telescope in 2007 and 2010. S/N ratios of over 100 in the continuum at 7500Å and  $\sim$ 50-60 at the Ca II HK lines (3955Å) were obtained and FEROS maintains a resolving power of  $R \sim$ 48′000. The reduction procedure for all spectra is described in more detail in Jenkins et al. (2008, 2011). All data were debiased, flatfielded, had the scattered-light removed, optimally extracted, and had the blaze function removed using the FEROS pipeline and a number of Starlink procedures.

# 2.2 Metallicity Determination

Our metallicities were determined using a similar method to that explained in detail in Pavlenko et al. (2011) except with a few modifications to take into consideration the high rotational velocity  $(v\sin i)$  of PZ Tel, a method that we will outline in a companion paper (Ivanyuk et al. 2011). We first started with a high resolution and high S/N Kurucz et al. (1984) solar spectrum as our template star and then broadened this spectrum to 70 kms<sup>-1</sup> to closely match the spectrum of PZ Tel. We used WITA6 (Pavlenko 1997) to synthesize all spectra by computing plane-parallel, and self consistent, model atmospheres using SAM12 (Pavlenko 2003), along with a list of atomic and molecular lines drawn from VALD2 (Kupka et al. 1999) with some updates from Yakovina et al. (2011). We then determined the best lines/regions in the broadened solar spectrum that would give rise to the well known solar metallicity value using our spectral synthesis fitting procedure. Once these lines were selected, we then select the same regions in the PZ Tel spectrum and perform the same analysis as we did on the solar spectrum to get the iron abundance of PZ

Fig. 1 shows the results from our fitting procedure. We show best fits in one of our regions of interest, both over a wide spectral range (top panel) and a zoomed in region



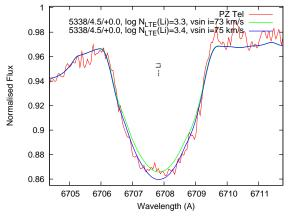


Figure 1. A subsection of the FEROS observed spectrum of PZ Tel (red) is shown in a part of our region of interest. The top panel shows a wide region and highlights a number of iron lines, the lithium lines and other species like aluminium, calcium, and silicon. Overplotted in green is our best fit synthetic spectrum with the input parameters shown in the key and the blue model is a comparison model of higher abundance. The lower panel is a zoomed in plot of the lithium lines and shows the same two LTE model spectra as in the top panel.

around the lithium lines (lower panel). In these plots we see two LTE model spectra fits (green and blue), with different abundances, against the observed spectrum of PZ Tel (red). Also shown is the model atmosphere we have used to synthesize these spectra. In this region we also take into account lines of CN and aluminium. It can be seen that the models fit the data well, considering the difficulties that one encounters by processes such as continuum fitting rotationally broadened spectra like these, and so we believe that our measured metallicity is robust.

Interestingly, we find the Fe abundance of PZ Tel to be  $\log N(\mathrm{Fe})$ =-4.37±0.06 dex ([Fe/H]=+0.05±0.20 dex) meaning it is a solar/slightly metal-rich, young star, a result that is not consistent with most previous metallicity measurements (e.g. Rocha-Pinto & Maciel 1998). However, we have tested our method on a model young Sun, fit to more than one Fe line, and used a methodology we have tested on Sun-like stars in the past that was shown to be insensitive to small variations in the input parameters like  $T_{\mathrm{eff}}$  and  $\log g$  (Pavlenko et al. 2011). Therefore, our value should be more robust than those measured previously.

**Table 1.** Calculated metallicity values for different temperatures around the literature value of 5238 K found by Randich et al. (1993).

$T_{\rm eff}$ [K]	$\log N(\text{Fe}) \text{ [dex]}$	[Fe/H] [dex]
4938	$-4.60 \pm 0.07$	-0.18
5038 $5138$	$-4.53\pm0.07$ $-4.49\pm0.07$	-0.11 -0.07
5238	$-4.49\pm0.07$ $-4.43\pm0.06$	-0.01
5338	$-4.37 \pm 0.06$	+0.05
5438	$-4.30\pm0.05$	+0.12
5538	$-4.25\pm0.05$	+0.17

Table 1 shows the sensitivity of our results over a range of  $T_{\rm eff}$  values running from  $\pm 300 {\rm K}$  around the measured  $T_{\rm eff}$  of PZ Tel A in the literature (e.g. Randich et al. 1993). The abundances range from -4.60 up to -4.25 in  $\log N(\text{Fe})$ , which relates to a range in [Fe/H] of -0.18 up to +0.17 dex. This analysis shows that over a span of 600K, we find changes in the metallicity of  $\pm 0.18$  dex, standard deviation of  $\pm 0.13$ , and we also see from the table that the uncertainties on the individual fits are similar across all  $T_{\rm eff}$  's, with a little lower uncertainties for the higher  $T_{\rm eff}$  models. We studied the relationship between the excitation energy of the individual lines against their measured abundance, and a trend may be present in the data at a  $T_{\rm eff}$  of 5238K, however we note that most of our lines have similar excitation energies and only one line had a significantly lower one, which determines the slope of the fit. Yet the slope did appear to correlate with changing  $T_{\rm eff}$  as expected. Therefore, we believe the  $T_{\rm eff}$  of PZ Tel A to be slightly hotter than the previous estimates of 5238K, and so we adopt 5338±200K, giving rise to our measured abundance of  $+0.05\pm0.2$  dex, in good agreement with a solar metallicity for the star. A hotter  $T_{\rm eff}$  can also found from the evolutionary tracks if the conversion table from Kenyon & Hartmann (1995) is employed with the Siess et al. (2000) evolutionary models (see next section).

Finally, given that our Fe lines are located in the optical part of the spectrum, and PZ Tel B is 5.04 magnitudes fainter than PZ Tel A in the  $K_s$ -band, where low-mass brown dwarfs emit much more flux than in the optical, we can be fairly sure that changes in the metallicity measurements for PZ Tel A between different authors is not due to varying levels of contamination from the secondary component.

#### 3 AGE ESTIMATIONS

## 3.1 Evolutionary Age

We first derive the age of PZ Tel A by plotting the star on an HR-diagram using the latest Hipparcos data available from Perryman et al. (1997) and van Leeuwen (2007). From Hipparcos we find the star to have a B-V colour index of 0.784 and, with a parallax of  $19.42\pm0.98$ mas, we obtain a distance of  $51.49\pm2.60$ pc.

We find that PZ Tel A is most likely a pre-main sequence star, yet to reach the zero age main sequence. We interpolate its position onto the CESAM (Marques et al.

Table 2. PZ Tel calculated values

Star	V (mags)	B-V	$T_{\rm eff}$ (K)	$\log g$ (dex)	${ m M}_{\star}$ ${ m M}_{\odot}$	$ m R_{\star}$ $ m R_{\odot}$
HIP92680 A	8.43	0.784	$5338 \pm 200$	4.41±0.10	1.13±0.03	$1.23 \pm 0.04$
[Fe/H] (dex)	$\frac{\log R'_{ m HK}}{( m dex)}$	$v\sin i \ ({\rm km s^{-1}})$	$\log N(\mathrm{Li})$ dex	$ au_{evol}  ag{Myrs}$	$ au_{gyro} \  ag{Myrs}$	$ au_{Li}$ (Myrs)
$+0.05\pm0.20$	-4.12±0.06	72±5	3.1±0.1	22.34±3.13	26.23±1.62	$7^{+4}_{-2}$

2008) and Siess et al. (2000) isochrones and isomass tracks in a similar manner to that in Jenkins et al. (2009). The CE-SAM models give rise to a mass of  $1.14\pm0.03\mathrm{M}_{\odot}$ , a surface gravity (log g) of  $4.41\pm0.10$  dex, radius of  $1.26\pm0.04\mathrm{R}_{\odot}$  and an age of  $22.17\pm2.05\mathrm{Myrs}$ . These are in good agreement with the values from the Siess et al. evolutionary models which also take into consideration the metallicity of the star. The mass, radius and age from these models are  $1.11\pm0.03\mathrm{M}_{\odot}$ ,  $1.20\pm0.03\mathrm{R}_{\odot}$  and  $22.51\pm2.36\mathrm{Myrs}$ , respectively. The final values are listed in Table 2.

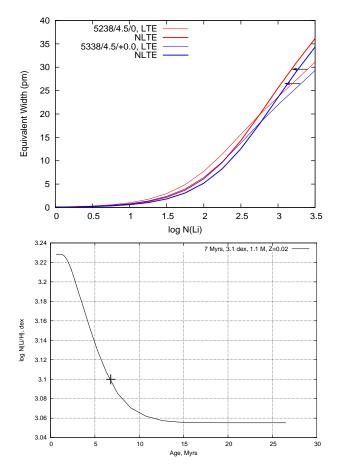
### 3.2 Gyrochronological Age

We extract the FEROS chromospheric  $\log R'_{\rm HK}$  activity at two epochs for PZ Tel, once in 2007 and again in 2010. This gives a fairly robust activity measurement however the activity cycle is expected to be fairly large therefore we may still be miss representing the true mean activity level. We measured these activities following the same procedure explained in Jenkins et al. (2006, 2008). Briefly, the Ca II HK lines, located at 3968.470Å and 3933.668Å respectively, were filtered through two triangular bandpasses centered on their line cores and with FWHM's of 1.09Å. We then compare the ratio of these filtered fluxes to another two filtered square bandpass regions in the surrounding continuum, centered at 3891Å and 4001Å, labelled the V and R bands respectively. This ratio is highlighted in Eqn. 1 where the  $N_i$  is the integrated fluxes in each filtered bandpass region.

$$N_{FEROS} = \frac{N_H + N_K}{N_V + N_R} \tag{1}$$

This ratio is then normalised to the bolometric luminosity of the host star to extract the chromospheric part of the spectral light and using the relations from Noyes et al. (1984) we arrive at the final  $\log R'_{\rm HK}$  activity index. For PZ Tel we find  $\log R'_{\rm HK}$  activities of -4.16 and -4.07 dex for the 2007 and 2010 data respectively. The mean of these measurements (-4.12±0.06 dex) is used to derive its age. The difference between the two values highlights the young and active nature of the star, given the uncertainties are only at the level of  $\pm 0.02$  dex for these observations.

In order to obtain an age estimate from the activity of PZ Tel we use the latest age-activity relations from Mamajek & Hillenbrand (2008). The Mamajek & Hillenbrand relation gives rise to a mean age of  $26.23\pm1.62$  Myrs for PZ Tel, with a range between 17-40 Myrs for the two individual measurements. The uncertainties on the age estimation were taken using the published scatter around the



**Figure 2.** Top panel shows the differences in measured equivalent width of lithium by adopting LTE (solid curves) or NLTE (dashed curves). The horizontal arrow shows the measured values for PZ Tel A for two plausible  $T_{\rm eff}$  values. The lower panel shows lithium depletion as a function of age taken from the Siess et al. (2000) pre-main sequence models for a  $1.15{\rm M}_{\odot}$  star. The cross represents our measured value for PZ Tel A and the key in top right highlights the measured age, lithium abundance, and metal fraction employed.

age-activity fit, along with the uncertainties on the mean age derived from the two observations. This age estimation is in very good agreement with the age we have derived from the isochrone fitting procedure above.

## 3.3 Lithium Age

We also measure an age for PZ Tel through model fitting the Li lines at 6708Å (as shown in Fig. 1). Strong lithium absorption is another indicator of youth in stars since lithium is destroyed at temperatures above around  $2.5 \times 10^6 \, \mathrm{K}$ , and therefore this element is depleted through time in the interiors of stars. The depletion of lithium is dependent on a number of factors that influence the convective envelopes of stars and the mixing processes and convection therein (see Pinsonneault 1997). Yet lithium can still be used as a good indicator of the age of young stars, even though some studies have shown that evolutionary models may under-predict the lithium depletion, giving rise to systematically older ages (Zuckerman et al. 2001; White & Hillenbrand 2005).

In the lower panel of Fig. 1 we see our best fit synthetic spectra to the lithium region. The models we show fit the observed spectrum well and we find the best fit to be for a  $v\sin i$  of 73 kms<sup>-1</sup> and a LTE lithium abundance of log  $N_{\rm LTE}({\rm Li})$  3.3. We then follow the NLTE computational procedure explained in Pavlenko & Magazzu (1996) to arrive at our final value for the lithium abundance of PZ Tel of log  $N_{\rm NLTE}({\rm Li})$  3.1±0.1 dex, in good agreement with that found by previous authors (e.g. Randich et al. 1993; Soderblom et al. 1998).

We highlight that our value is drawn from a NLTE analysis, since the metallicity we measure for PZ Tel A was found under the assumption of LTE. The top panel in Fig. 2 shows the difference in equivalent width of the lithium line as a function of measured abundance. The LTE curves have a shallower gradient at a higher log  $N({\rm Li})$  than the NLTE curves and both cross at a log  $N({\rm Li})$  of around 2.6-2.8. We show two different temperature tracks and we see that in general, models of higher  $T_{\rm eff}$  provide higher lithium abundances. Our LTE spectral synthesis provides the best fit Li abundance of 3.3 for the lithium abundance, shown by the horizontal arrow in the figure, but this value drops to our measured value of 3.1 when examined in NLTE.

Fig. 2 (lower panel) shows the lithium depletion evolution models from Siess et al. (2000) for the measured mass of PZ Tel A ( $1.15 \rm M_{\odot}$ ). Lithium models generally are for nonrotating stars, whereas young and fast rotators like PZ Tel induce processes difficult to model accurately. Our measured lithium abundance for PZ Tel is highlighted on this plot by the cross. We also show the age and abundance value in the key at top right of the plot. We measure a lithium depletion age for PZ Tel of only  $7^{+4}_{-2}$  Myrs, younger than both the chromospheric age and the evolutionary model age. Also, the chromospheric age and evolutionary model fitting ages are far older than the depletion timescale for a star at this  $T_{\rm eff}$  by a factor of two or so. Such discrepancies require explanation, particularly since the evolution of  $T_{\rm eff}$  as a function of age from the same models yield an age of 23 Myrs.

## 3.3.1 Rotation, Magnetic Fields and Accretion

As mentioned, the depletion models are non-rotating models, whereas PZ Tel A is a fast rotating star. We could envisage that significant rotation could drive powerful magnetic fields (Kraft 1967), which could inhibit the convective motions within the young stellar atmosphere. Inhibiting this motion could lead to reduced lithium depletion in the inte-

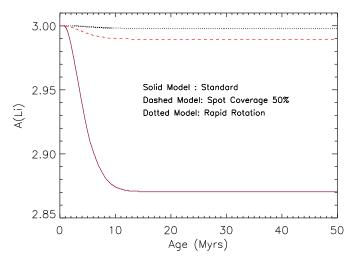


Figure 3. Three  $1.15M_{\odot}$  models of lithium depletion for a standard, non-rotating, and non-magnetic star (solid), a magnetic star (dashed), and a fast rotating star (dotted).

rior of the star (Martin et al. 1994). In addition, these magnetic fields could also reduce the level of differential rotation in these stars, yielding less shearing and again further reduced lithium depletion. Barnes et al. (2000) has studied the level of differential rotation in PZ Tel A and found the surface shear to be similar to the solar shear, possibly supporting this scenario, but this is also similar to other young stars like Speedy Mic (Barnes et al. 2001).

We have investigated this issue using new models currently under construction based around the explanations presented in Chabrier et al. (2007) who introduced activity effects in low-mass stellar models by considering two parameters: the spot blocking factor ( $\beta$ ) and the modification of the mixing length parameter ( $\alpha$ ). This study shows that the effects of the  $\alpha$  and  $\beta$  parameters are degenerate, i.e. the properties of any given system can be reproduced by modifying any of the two or both.

The authors also showed that the introduction of rotation and/or magnetic field effects on the models of Baraffe et al. (1998) could explain the discrepancies between the observed and theoretically predicted mass-radius relationship of eclipsing binaries. Specifically, they presented two scenarios considering: (1) that the effect of magnetic fields and rotation alter the efficiency of convective energy transport, which can be modelled by setting the mixing length parameter (Mixing Length Theory) to lower values than those used for solar models; and (2) that the stellar magnetic activity present on these objects can be associated with the appearance of dark spots covering the radiative surface, modeled by the  $\beta$  factor indicating the percentage of the stellar surface covered by spots.

The results of Chabrier et al. (2007) show that both these scenarios predict larger radii than standard stellar models, but while the effects of spots are significant over the entire low-mass domain, the effect on convection is relatively small for fully convective stars. Moreover, modified evolutionary models present cooler central temperatures, affecting burning rates of light elements. Specifically, lithium is depleted more slowly in models where the convection is in-

hibited or where spots are present. If the lithium is burning at different rates, the age derivation for stellar or substellar objects needs to be revised due to the effects of activity or rotation in this calculation. Work is under way to explore these effects (Gallardo et al. 2011).

Fig. 3 shows preliminary results for the Li evolution of a  $1.15 \rm M_{\odot}$  object for a standard model (solid line, spotfree and  $\alpha = 1.9$ ), and two "active" models: short-dash line ( $\alpha = 1.9$  and  $\beta = 0.5$  i.e., 50 % surface coverage by spots) and dotted line (fast rotation,  $\alpha = 0.5$  and spot-free). As we can see from the plot, the "active" models significantly decrease the rate of lithium depletion, through inhibiting the convective motions in the stellar interior. Thus, rotation and/or magnetic fields (through spot coverage) could be present on our target and could give rise to the high Li abundance we measure for PZ Tel A, meaning a younger age from a non-rotating model could be expected.

An additional possibility is that the lithium depletion is not being affected at all by magnetic fields and high rotation, but that the level of lithium is being replenished somehow in the atmosphere of PZ Tel A. Given that we find PZ Tel A to have around solar metallicity we expect there was a lot of dust in the proto-planetary disk and hence planetesimal formation was a strong possibility. Accretion of planetesimals could significantly replenish the level of lithium in the atmosphere of PZ Tel A, giving rise to the measured value of 3.1 that we currently find for this star.

Israelian et al. (2001, 2003) suggest that the planet host star HD82943 has engulfed a planet of around  $2 \rm M_{J}$ , leading to an enhancement of the  $^6 \rm Li$  isotope up to the measured value of  $4.5 \rm x 10^{44}$  nuclei, therefore a similar process could explain the overabundance of lithium in PZ Tel A's atmosphere. For such young and rapidly rotating stars it is difficult to conclude this is the case since the uncertainty on the lithium abundance is large.

In addition, Baraffe & Chabrier (2010) have shown that episodic accretion onto the star can significantly affect the lithium abundance, adding another source of uncertainty. Given these results and conclusions, we do not use the age derived from the lithium abundance in our final mean age for the PZ Tel system.

Taken all together, we get an average age of  $24\pm3$  Myrs for PZ Tel, which is slightly higher than the previous estimates given that PZ Tel is thought to be a member of the BPMG (Zuckerman et al. 2001), but only at the level of  $1\sigma$ . However, this could indicate that PZ Tel is not a bonafide member of the BPMG, or that the true age of the BPMG is actually significantly older than the  $12^{+8}_{-4}$  Myr age estimated by Zuckerman et al. It is important to remember though that the uncertainties quoted on the age here are formal and are almost certainly a lower limit, with the true uncertainty larger than this quoted value.

## 4 DISCUSSION

#### 4.1 Moving Group Member?

The age and metallicity for PZ Tel A measured in this work is slightly different from those previously published in the literature for this star. The age we measure is greater than the age derived by other authors of  $12^{+8}_{-4}$  Myrs, based primarily on the notion that the PZ Tel system is part of the

BPMG, only at the  $1\sigma$  level. We find a mean age for PZ Tel A of  $\sim 24\pm 3$  Myrs, based on three different methods, two of which are in good agreement. It is difficult to say whether this age can be transferred to the entire BPMG, if we assume that the PZ Tel system is a bonafide member of this kinematic group. However, given the new Hipparcos reduction (van Leeuwen 2007) has altered the evolutionary status of PZ Tel A and the star's high rotational velocity (which makes the measurement of accurate radial velocities very challenging), it may be necessary to reassess both if the PZ Tel system is an actual member of the BPMG and also the age of the BPMG itself. On the other hand, this result is more in agreement with the age estimated for the BPMG by Barrado y Navascués et al. (1999) of 20±10 Myrs, based on their discovery of three new M-dwarf members to this moving group, indicating that the BPMG is indeed older than 12Myrs.

The metallicity ([Fe/H]) we measure for PZ Tel A is found to be  $+0.05\pm0.20$  dex, more than 0.30 dex higher than the earliest estimates for this star (Randich et al. 1993; Rocha-Pinto & Maciel 1998), however more in agreement with the metallicity quoted later by Rocha-Pinto et al. (2000) of 0.16 dex. It is interesting to note that this later measurement by Rocha-Pinto et al. was made photometrically, whereas the most recent photometric metallicity estimate from Holmberg et al. (2007) provides a very metalpoor photospheric metallicity abundance of -0.50 dex. This highlights the uncertainties inherent when using photospheric colours and magnitudes to estimate the metallicity of stellar atmospheres, particularly for young stars that show evidence for variability. We argue that our metallicity should be more robust than past measurements, given the steps we explained above to ensure we selected the best Fe lines in our analysis. Indeed, lower metallicity values were found when we randomly selected all lines, but this systematically affected the solar metallicity also by shifting it to more metal-poor values. This may be the reason for the metal-poor nature found by Randich et al., along with their use of older model atmospheres and more incomplete spec-

The solar/metal-rich nature of the PZ Tel system agrees well with the notion that young stars are formed in more metal-rich environments given enrichment of the interstellar medium by past supernovae explosions. In addition, it also ties in with the finding of a debris disk around PZ Tel, which would indicate there was an abundance of metals in the remnant disk of material leftover by the formation of PZ Tel A, even though the current disk is estimated to contain only 0.3 Lunar-masses of material (Rebull et al. 2008). We searched the literature for spectroscopic metallicity values measured for other BPMG members, yet none were found, particularly in the works of Zuckerman et al. (2001), Feigelson et al. (2006) and Ortega et al. (2009). Therefore, if PZ Tel A is a BPMG member then this indicates that the BPMG is a cluster of around solar metallicity, if all members do indeed share similar metallicities. Work is underway to explore this question (Ivanyuk et al. 2011).

## 4.2 Evolutionary Model Testing

Fig. 4 (upper panel) shows the position of PZ Tel B on a colour-magnitude diagram. The evolutionary calcu-

lations for such low mass objects are based on the Lyon stellar evolution code with input physics described in Chabrier & Baraffe (1997) and Baraffe et al. (1998). The outer boundary conditions between the interior and the non-grey atmosphere profiles are presented in detail in Chabrier & Baraffe (2000) as well as the treatment of dust in the atmosphere in Allard et al. (2001). We show them overplotted for metallicities of 0.00, +0.05 (metallicity of PZ Tel A), and +0.50 dex, ages between 1-50 Myrs, and masses from 10-100M<sub>J</sub>. The position of PZ Tel B is represented by the open circle with its associated uncertainties, which in colour are fairly substantial. The value is actually the mean values taken from Biller et al. (2010) and Mugrauer et al. (2010).

Firstly, we find that for young ages and such low-masses, increasing the metallicity from solar to +0.5 dex causes an increase in effective temperature at the level of  $\sim\!250\mathrm{K}$ , at the upper mass limits for brown dwarfs ( $\sim\!70\mathrm{M}_\mathrm{J}$ ). Around PZ Tel B we find this value is lower, at the level of  $\sim\!150\mathrm{K}$ . This highlights that increasing the metallicity of low-mass, young substellar objects has a significant effect on the bulk thermal properties of the system, particularly for a significant increase in metallicity at the +0.5 dex level.

Given the rather large uncertainties in the J-H colour for PZ Tel B, it does not facilitate a useful diagnostic at present to distinguish between different evolutionary tracks. To  $1\sigma$  PZ Tel B is in agreement with all the model tracks here. Even so, currently the evolutionary tracks are not robustly tied to observations of substellar objects with well determined metallicities and gravities and therefore many more benchmark objects are needed to facilitate model constraints.

The lower panel in Fig. 4 shows the position of PZ Tel B as a function of our newly determined age, against the mean M<sub>J</sub> magnitude from both Biller et al. (2010) and Mugrauer et al. (2010) (filled circle). The evolutionary tracks are again plotted, with the solid curves representing the metal-rich model of +0.05 dex and the dashed curves representing the solar metallicity models. We can firstly see that there is not a significant difference between the two evolutionary tracks, however for rigour we have used the +0.05 dex models in all our calculations. We find PZ Tel B to have a mass of 62±2 M<sub>J</sub>. This value is around twice the quoted absolute mass values given in Biller et al. and Mugrauer et al., however we note again that the uncertainties on the age are formal and are certainly a lower limit and we quote a more realistic uncertainty from our Monte Carlo simulations that we explain below where we consider not just one fixed point in the parameter space but analyse our overall range of values. The  $T_{\rm eff}$  and log g measurements we obtain are  $2987\pm100~\mathrm{K}$  and  $4.78\pm0.10~\mathrm{dex}$ , respectively.

In the figure we also show the position of PZ Tel B given the Zuckerman et al. estimates for the age to the BPMG used in both Biller et al. and Mugrauer et al. to obtain their mass estimates for PZ Tel B (open square). The mass we derive from the models using this age estimate is  $32^{+24}_{-8}{\rm M_{J}},$  which runs from  ${\sim}24\text{-}56{\rm M_{J}}.$  Therefore, although the mass estimate we obtain given our new age measurements for the PZ Tel system is almost twice this value, the significance of the difference is only at the level of around  $1.2\sigma.$  The  $T_{\rm eff}$  and log g measurements we obtain are  $2377^{+535}_{-340}{\rm K}$  and  $4.68^{+0.10}_{-0.07}{\rm dex},$  respectively.

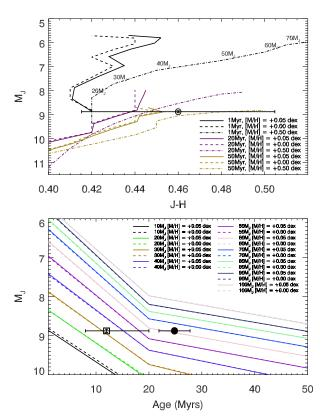


Figure 4. The top panel shows a set of low-mass substellar evolutionary tracks on a colour-magnitude diagram. The key highlights the ages as a function of colour and also we show solar metallicity models (dashed curves), our measured PZ Tel A metallicity of +0.05 dex models (solid curves), and super-solar metallicity (+0.50 dex) models (dot-dashed curves). PZ Tel B is represented by the open circle. The lower panel shows the change in absolute J-band magnitude as a function of age, for different substellar masses. The solid and dashed curves represent the measured metallicity and solar metallicity models, respectively. The filled circle is the position of PZ Tel B, given our age estimate for the system, whereas the open square represents the age for the BPMG from Zuckerman et al. (2001), assuming the PZ Tel system is a true member of the group.

We note that Simon & Schaefer (2011) have recently measured the diameters of two BPMG members HIP560 and HIP21547 using interferometric methods, and they find that evolutionary models would systematically overestimate the masses of these companions by around 0.2  $\rm M_{\odot}$  and hence the ages are older by around 5 Myrs, both due to the effects of gravitational darkening. They find an age of 13±2 Myrs for the BPMG. If we take these systematic offsets and apply them to PZ Tel A, we get a mass and age for this star of 1.03±0.04  $\rm M_{\odot}$  and 19.83±2.94 Myrs. This gives rise to a mass,  $T_{\rm eff}$ , and log g of 57 $^{+2}_{-10}$  M<sub>J</sub>, 2923±150 K, and 4.78±0.10 dex for PZ Tel B, still placing it securely above the planetary limit.

#### 4.3 Monte Carlo Analysis

To better investigate the distribution of possible bulk properties for PZ Tel B given our measured input parameters for PZ Tel A, we perform a Monte Carlo (MC) analysis on the

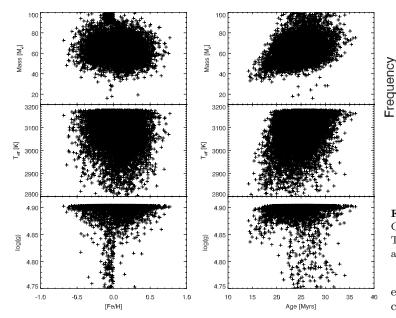


Figure 5. The best fit parameters for mass (top),  $T_{\rm eff}$  (middle), and log g (bottom) as a function of both metallicity (left column) and age (right column) for each of our 10000 random realisations of the possible values of metallicity, age, and J-band magnitude for PZ Tel B.

data. To do this we randomly varied the input parameters age, metallicity, and J-band magnitude by their associated uncertainties, assuming a Gaussian model. For each random realisation we then reinterpolate the evolutionary models and determine the best fit mass,  $T_{\rm eff}$ , and  $\log\,g$ .

We performed 10000 random realisations in our simulation and the distributions for each are shown in Fig. 5. In mass we see a well defined population as a function of metallicity, with an indication of a slight trend whereby metal-richness leads to less massive companions. We also ran the same tests in the H and  $K_s$  bands to test if this trend towards lower-mass companions in metal-rich systems was found across the three near infrared bands, and not only the J-band. We found the trend was apparent in all three bands, therefore current models suggest that in the near infrared, one is more sensitive to lower-mass companions around more metal-rich stars. As a function of age we see the well understood trend between age and mass. Taken together, higher metallicity and younger systems will produce lower-mass substellar objects, and hence future surveys could target the most metal-rich young stars to try to bias their searches towards lower-mass objects. This scenario actually agrees with the prevalence of gas giant planets towards more metal-rich stars (Fischer & Valenti 2005), particularly when compared to field binary stars.

The distribution of both  $T_{\rm eff}$  and log g show a number of features of this simulation, such as the truncation of the model boundaries, along with very non-symmetrical distributions. The  $T_{\rm eff}$  distributions generally follow the same trends as the mass distributions for both metallicity and age, since mass and  $T_{\rm eff}$  are heavily correlated at young ages for low-mass substellar brown dwarfs. The distributions have parabolic boundaries, centered around the measured metallicity and age of the PZ Tel system, whereby the cooler mod-

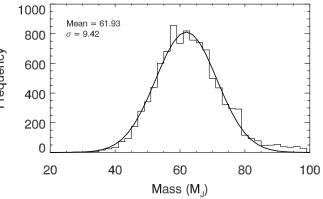


Figure 6. Gaussian histogram distribution in mass for the Monte Carlo analysis performed to determine the bulk properties of PZ Tel B. Also overplotted is the best fit gaussian model to the data, along with the measured parameters in the top left.

els are spread more tightly around the measured values in comparison to the hotter models, which are generally found across a wide range in both metallicity and age.

As for log g against metallicity and age, we find a dense population of values with a high surface gravity clustered around 4.9, and then a more collimated clustering towards lower gravities. In the metallicity plane we see that for metalpoor values the log g can have many solutions between 4.75 to 4.9, however the metal-rich models produce a clustering towards higher gravities. A similar trend is seen in age, where young ages produce higher surface gravities, when compared to ages higher than the measured age of the PZ Tel system. In fact, there are not many solutions in agreement with the measured log g from the final position in age and metallicity.

The MC simulations were also used to better define our measured uncertainties for the parameters of PZ Tel B. An example of this is shown in Fig. 6 where we plot the frequency distribution of masses in histogram format for the entire set of 10000 random realisations. The solid curve overplotted is the best fit gaussian model to the data and we show the measured parameters from this best fit model. We find the mean of the mass distribution to be  $62 {\rm M_J}$  and the standard deviation is  $9 {\rm M_J}$ . Clearly this is much larger than the formal uncertainties of  ${\sim}2 {\rm M_J}$  quoted above for the measured solution and therefore we adopt this uncertainty for our mass measurements. We performed a similar analysis for the  $T_{\rm eff}$  and log g and quote these uncertainties in Table 3.

#### 4.4 Benchmark Systems

Fig. 7 shows the position of PZ Tel B (open circles) with respect to other potential age-metallicity benchmark binary systems currently known (filled circles) that were taken from Day-Jones et al. (2011). In the top panel we show metallicity against system age in Gyrs and the lower panel shows metallicity against companion mass, in Jupiter-masses. The characteristics of these benchmark systems are shown in Table 3, along with our calculated values for PZ Tel B for direct comparison.

The position of PZ Tel B in metallicity and age space reveals just how this object extends the benchmarks into a new part of the parameter space. PZ Tel B is far from any other

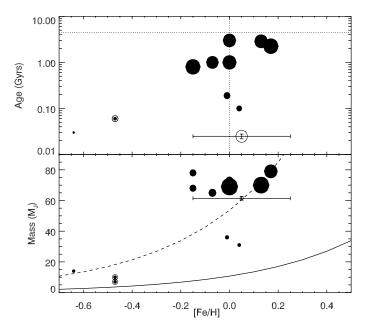


Figure 7. The current distribution of age-metallicity benchmark binaries. The top panel shows metallicity against age, with symbol sizes scaled by increasing mass of the companions. The dotted cross-hairs represent the solar values in metallicity and age. The lower panel shows metallicity against mass with the symbol sizes scaled by increasing age of the systems. In both panels PZ Tel B is shown as the open circle with its associated uncertainties, the benchmark systems are represented by the filled circles, and the ringed filled circles are the directly imaged planets around HR8799. Also shown are formation models for core masses of 1% (dashed curve) and 5% (solid curve) of the total mass of the companions.

benchmark binary object currently known, potentially giving a new insight into the physics of solar metallicity, young brown dwarfs, once a spectrum of the object is obtained. The symbol size representing each object is scaled to the mass of the most massive benchmark object, HD89744 B. The mass of PZ Tel B is around the median of the other benchmarks, which again means PZ Tel B could be an interesting test case for studying low-mass atmospheric physics. However, only  $\eta$  Cancri B has colours, or a spectral type, approaching that of PZ Tel B, even though this object is at the opposite end of the age distribution. We do note though that  $\eta$  Cancri B is likely an unresolved LT binary and therefore the properties for this object may not be accurate.

In this plot we also show the position of the Sun, in both metallicity and age, marked by the dotted lines, where the measured values are where these lines cross. This allows us to see how the benchmarks compare to the Sun. All benchmarks are younger than the Sun, which represents a strong bias towards younger objects, given they are much more luminous for a given mass, with AB Pic B and PZ Tel B much younger than the Sun and the other benchmark binaries. Also we see that most are fairly close to the solar metallicity by around  $\pm 0.2$  dex, including PZ Tel B, except the extremely metal-poor brown dwarf binary, AB Pic B. Taken all together, it seems that we have covered a large fraction of the benchmark metallicity-age space, except for, 1) all metallicities with ages older than the Sun ( $\geqslant 4$  Gyrs), 2) metallicities less than -0.2 with ages above  $\sim 0.1$  Gyrs, and

3) young ages ( $\leq 1$  Gyrs) with solar/super-solar metallicity ( $\geq 0.0$  dex), which is where PZ Tel B finds itself positioned.

The lower panel shows the mass range for the population against metallicity and there is a clear clustering of objects with high brown dwarf masses and in more solar/metalrich environments. Higher masses would be favoured as there is a strong bias towards such objects, given they appear brighter on the sky for a given distance than lower mass objects and this can go some way to explaining this mass clustering. In this case the symbol sizes are scaled by age, from the oldest benchmark  $\eta$  Cancri B. Interestingly, PZ Tel B is found clustered around a number of higher mass brown dwarfs, both in metallicity and mass space, however it is clearly much younger than the others. PZ Tel B actually completes a missing age piece of the evolutionary scale in this mass and metallicity parameter space, meaning this region is reasonably well sampled in comparison to other regions. Probably the most important point here is that there is a lack of low-mass objects across all metallicities, and the three objects with masses less than 60M<sub>J</sub>, are found to be very young, which if PZ Tel B is really younger than our measurement of  $\sim 24$  Myrs, then it will drop into this regime, but again would be a very young object.

We also note that for these binaries there may also be a formation effect at play here too when looking at mass, depending if the companion has formed through direct gravitational collapse of the remnant disk, or if it has formed through a core accretion process, more akin to planet formation. Core accretion models generally do have difficulty forming massive objects, however on rare occasions, models do predict such large bodies can form through the planet formation process.

We overplot two core accretion based models, using the relationship discussed in § 1.1. We have made some broad assumptions here, for instance, the companions all have a fixed envelope to core mass fraction. The two curves shown represent 5% (solid) and 1% (dashed) core mass fractions, and we have extended the 1% model up to the brown dwarf boundary. Physically this may be unrealistic as the core accretion models have problems building such large objects (see Mordasini et al. 2009). Fragmentation of the remnant disk might be a better way to form these higher mass companions (see Stamatellos & Whitworth 2009). However, these basic models do show that when there is a high fraction of metals in a proto-planetary disk, and extremely large cores can be formed, if we input realistic core-to-envelope ratios of only a few percent we can go a long way to explaining the distribution of benchmark binaries in metallicity-mass space.

In both the upper and lower plots the filled circle encased by the rings mark the position of the directly imaged planets HR8799 b,c and d (Marois et al. 2008). If these wide orbiting planets were formed by core accretion, along with the benchmark brown dwarf binaries, then it is worth comparing the properties of these planets with the brown dwarfs. Of course, again we have the biases, particularly in age, where these planets were only able to be imaged with current technology since they are so young, and hence bright. However, in the metallicity-mass parameter space, these planets reside between the two formation models, along with a few of the benchmark binaries, including PZ Tel B.

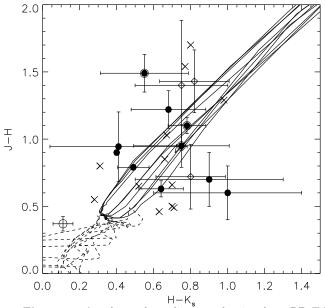


Figure 8. A colour-colour diagram showing how PZ Tel B (open circle) compares against other benchmark binaries currently known (filled circles). Also shown are the planets around HR8799 (open diamonds) and a list of free-floating planetary mass objects (crosses). The filled circles with rings around them show objects with masses and ages close to PZ Tel B. The solid and dashed curves are DUSTY and COND evolutionary models respectively.

## 4.5 Benchmark Colours

# 4.5.1 J-H vs H-K

Late-M stars are known to be affected by emergent dust in their atmospheres at  $T_{\rm eff}$  's below the temperature of PZ Tel B (Jones & Tsuji 1997). They also exhibit features in their near infrared spectra such as water bands around 1.4, 1.8 and beyond 2.4 $\mu$ m, CO bands at around 2.35 $\mu$ m, FeH bands at 0.99 and 1.2 $\mu$ m, strong J-band potassium absorption. We show the position of PZ Tel B in comparison to our other benchmark systems on a colour-colour diagram ( $H-K_s$  against J-H) in Fig. 8. Also shown for comparison are the DUSTY (Chabrier et al. 2000) and COND (Baraffe et al. 2003) evolutionary tracks, represented by the solid and dashed curves, respectively.

First of all, we find that PZ Tel B is much bluer in both colour bands than the other benchmark binaries we have discussed, including the binaries with masses and ages near that of PZ Tel B. It is also bluer than some young planetary-mass M dwarfs from the Orion Cluster that we also highlight (Weights et al. 2009), at least bluer in the  $H-K_s$  colour index. This could be an affect related to the difference in metallicity between PZ Tel B and the Orion Cluster objects since some estimates for the metallicity of the cluster place it below the solar value (see O'dell 2001), however later estimates claim a more solar metallicity value (D'Orazi et al. 2009).

These low-mass and young free-floating planetary-mass objects are useful to interpret PZ Tel B, since they are of similar age and  $T_{\rm eff}$ , and they help us to realise that PZ Tel B could be an M, L, or T-dwarf or even a planet. Again this raises questions on formation scenarios for young and

low-mass objects, but questions over the true physical nature of PZ Tel B will require spectroscopic follow-up.

Leggett et al. (2001) note that when there is no dust present in the atmospheres of M dwarfs, the water bands are expected to become deeper and exhibit increasingly steep wings with decreasing  $T_{\rm eff}$ . However, in the presence of dust, the atmosphere is heated and the bands become wider and shallower. We have shown that PZ Tel B is not a metalpoor companion through association to the host star PZ Tel A, and hence PZ Tel B can be expected to host a dusty atmosphere. In particular, we predict the water bands for this companion to be shallow and broad in comparison to more metal-poor field M dwarfs of a similar  $T_{\rm eff}$ .

Another opacity source affecting such cool atmospheres is that of collisionally induced hydrogen absorption (Linsky 1969). Suppressed K-band flux has been attributed to this and has been used in colour selection criteria to select unusual substellar objects (e.g. Murray et al. 2011). However, since PZ Tel B does not appear to be significantly redder in the  $H-K_s$  colour band compared with the other young M dwarfs we show, it appears that this type of absorption is not a significant source of opacity in the atmospheres of young and low-mass brown dwarfs like PZ Tel B. Given that we only have one data point here at present, this may potentially provide a future avenue of research.

Although PZ Tel B is bluer in both colours in comparison with the companion planets of HR8799 (open diamonds), the free-floating planetary-mass objects exhibit similar colours to these planets. This shows that the evolutionary properties of young low-mass brown dwarfs and high-mass planets are similar, validating their use as benchmarks to better understand the physics of gas giant planets.

## 4.5.2 Metallicity vs Near-IR Photometry

Since metallicity can have a strong impact on the atmospheric opacities of cool substellar objects, studying how colours evolve as a function of metallicity can allow a deeper understanding of the physics and interactions ongoing within these objects. In Fig. 9 we show the distribution of  $J-K_s$  and  $H-K_s$  colours against changing metallicity. Given that substellar colours evolve as a function of time and as a function of mass, each object's colour was scaled to the age and mass of PZ Tel B using the DUSTY evolutionary models (Chabrier et al. 2000). This scaling allows us to attempt to isolate the effects of metallicity on the atmospheric properties of these companions.

At first glance there maybe a trend between the metallicity and the broadband colours of these benchmark companions, even when including the planets around HR8799 (open diamonds). A possible anti-correlation is present, whereby an increase in metallicity tends to decrease the colour index, at least in the metal-rich regime. The Pearson rank correlation coefficient for the  $JK_s$  data is -0.73, suggestive of a strong trend between these two parameters. Such a trend would indicate a turnover is present, since the metal-poor L sub-dwarfs also exhibit bluer  $JK_s$  colours (e.g. Burgasser et al. 2009; Lodieu et al. 2010). If this is the case, then it would provide an explanation for at least some of the peculiar blue L-dwarfs discussed in length in Kirkpatrick et al. (2010). Objects like 2M1711+4028 B, which have been shown to have solar

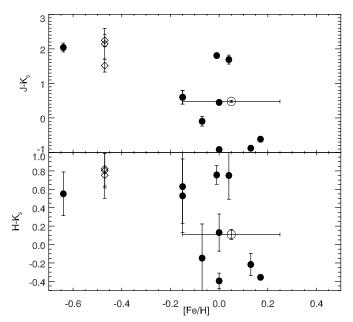


Figure 9. The distribution of near infrared colours  $J - K_s$  (top) and  $H - K_s$  (bottom) as a function of increasing metallicity for PZ Tel B (open circle), the comparison benchmark binaries (filled circles), and the planets orbiting HR8799 (open diamonds). All object colours were scaled using evolutionary models to the age and mass of PZ Tel B for comparison. Uncertainties are included where they were published in the literature.

metallicity (Radigan et al. 2008) and blue colours, would naturally be explained if there is a negative trend between near infrared colours and metallicity in the more metal-rich regime.

If at least part of the correlation discussed is real, it could be more important in the bluer bands than in the redder bands, as it affects the  $JK_s$  colour more than it affects the  $HK_s$  colour. The Pearson rank coefficient for the  $HK_s$  colour is -0.65, which still indicates a trend, but at a reduced level of significance.

In Fig. 10 we show the absolute J, H, and  $K_s$  magnitudes against metallicity to test if any gradients are apparent in the absolute fluxes that would support the possibility of a decreased level of dust or absorption is present. Indeed, we do see a possible anti-correlation between the near infrared photometry and increasing metallicity, with the trend appearing a little stronger in the J-band than the redder bands.

However, given that the two metal-poor data points are both young and of low-mass there could still be an age and mass correlation present which has not been fully corrected for due to model uncertainties. The models have known difficulties in reproducing the bulk properties of young and low-mass brown dwarfs. To test this further it is necessary to populate the metal-poor regime with more older and more massive brown dwarf companions to better constrain this region of the parameter space.

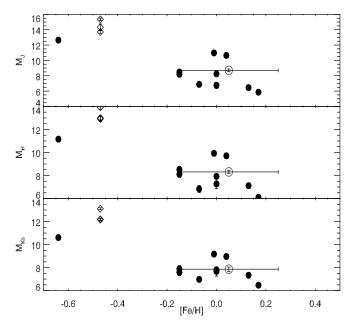


Figure 10. The near infrared absolute magnitudes against metallicities for PZ Tel B (open circle), the benchmark binaries (filled circles), and the planets around HR8799 (open diamonds). From top to bottom we show absolute J, H, and  $K_s$  magnitudes, respectively. The absolute magnitudes of the benchmarks have been scaled to the age and mass of PZ Tel B for direct comparison.

12

Table 3. Potential metallicity benchmark binaries

UCD ID	$_{\mathrm{SpT}}$	Primary	D pc	Sep AU	Age Gyr	$_{M_{Jup}}^{\mathrm{Mass}}$	Teff K	$\log g$ $\mathrm{dex}$	[Fe/H] dex	J 2MASS	J-H 2MASS	$J - K_S$ 2MASS	Ref
Gl 417 B GJ1048 B	L4.5 L1	G0V K2Vk	$21.93\pm0.21^{a}$ $21.27\pm0.43^{a}$	$^{\sim 2000}_{250}$	0.08-0.3 <1.0	36±15 55-75	1600-1800 1900-2200	= =	-0.01 <sup>e</sup> -0.07	$14.57 \pm 0.04$ $13.669 \pm 0.160$	1.10±0.06 0.944±0.258	$1.88\pm0.06$ $1.354\pm0.140$	1, 2 3
LHS102 B	L8	M4V	$9.56\pm0.49^{a}$	180	>1.0	$73 \pm 10$	1900-2000	$6.0^{d}$	$0.00^{-d}$	$13.30 \pm 0.09$	$1.22 \pm 0.14 \dagger$	$1.90 \pm 0.07$	4,5
2M1711+4028 B	$L4^{+2}_{-1.5}$	M4.5V	$21.2 \pm 3.9^a$	$135 \pm 25$	1-5	$69^{+8}_{-15}$	$1700^{+210}_{-250}$	=	-1.0°	$15.00 \pm 0.06$	$0.79^{c}$	$1.28^{c}$	6
HD89744 B	LO	F7IV-V	$39.43\pm0.48^a$	2460	1.5-3.0	77-80	2000-2200	-	$0.17^{e}$	14.90	0.90	1.30	7, 8
AB Pic B	L0-L1	K2V	$47.3^{+1.8}_{-1.7}$	250-270	0.03	13-14	$2000^{+100}_{-300}$	$4.0 \pm 0.5$	$-0.64^{e}$	$16.18 \pm 0.10$	$1.49 \pm 0.14$	$2.04 \pm 0.13$	9
HD 130948 B	L0-L4	G2V	$18.17\pm0.11^a$	~48	< 0.8	< 78	$1950 \pm 250$	-	$-0.15^{e}$	$13.9\pm0.2^{b}$	$0.7\pm0.2^{b}$	$1.6\pm0.2^{b}$	5, 10
HD 130948 C	L0-L4	G2V	$18.17\pm0.11^a$	$\sim$ 48	< 0.8	< 68	$1950\pm250$	-	$-0.15^{e}$	$14.2\pm0.2^{b}$	$0.6\pm0.2^{b}$	$1.6\pm0.2^{b}$	5, 10
η Cancri B	$L0.5\pm1.5$	K3III	$91.49\pm3.35^{a}$	14497-15581	2.24-3.50	68-72	$1920 \pm 100$	5.30-5.50	$0.13 \pm 0.06$	$17.78 \pm 0.06 \dagger$	$0.63 \pm 0.06 \dagger$	$1.27 \pm 0.06 \dagger$	11
CD-352722B	$L4\pm1$	M1Ve	21.3±1.4	$67 \pm 4$	$0.1 \pm 0.05$	$31 \pm 8$	$1800\pm100$	$4.5 \pm 0.5$	$0.04 \pm 0.50$	$13.69 \pm 0.11 \dagger$	$0.95 \pm 0.16$	$1.70 \pm 0.13 \dagger$	12
PZ Tel B	M6	G9.5	$51.49 \pm 2.60^a$	$\sim 16$	$0.024 \pm 0.003$	62±9	$2987 \pm 100$	$4.78 \pm 0.10$	$0.05 \pm 0.20$	$12.26 \pm 0.14$	$0.39 \pm 0.17$	$0.84 \pm 0.21$	13, 14

a: parallax of primary from (van Leeuwen 2007) or (Perryman et al. 1997), b: Combined value from unresolved properties of a UCD+ UCD binary system.
c; synthetic colours calculated from the spectrum [6], d: [4], e; Day-Jones et al. (2011)
1. Kirkpatrick et al. (2001), 2: Lachaume et al. (1999), 3: Gizis et al. (2001), 4: Leggett et al. (2002), 5: Nordström et al. (2004),
6: Radigan et al. (2008), 7: Burgasser et al. (2005), 8: Wilson et al. (2001), 9: Chauvin et al. (2005),
10: Potter et al. (2002), 11: Zhang et al. (2010), 12: Wahhaj et al. (2011), 13: Biller et al. (2010),
14: Mugrauer et al. (2010), †MKO-2MASS conversion from Hodgkin et al. (2000)

#### 5 SUMMARY

From our age and abundance analysis of the pre-main sequence star PZ Tel A, we have been able to place the low mass companion to this star (PZ Tel B) as the youngest benchmark object with both an independently measured age and metallicity. We find an age for the PZ Tel system older than previous measurements and our new method to determine the metallicity of rapidly rotating stars has shown that this system is also more metal-rich than previously thought. Given the young age of the brown dwarf being around  $24\pm3$  Myrs, PZ Tel B can provide an anchor point to scale evolutionary models at young ages, particularly when used in conjunction with older benchmarks like Wolf 940 B (Burningham et al. 2009).

From our age estimates of the host star, we have measured bulk properties for PZ Tel B by interpolation within a grid of evolutionary models. We find PZ Tel B to be more massive and hotter than previous estimates. The mass we find ( $\sim\!62\pm9M_{\rm J})$  places it above the current best estimates for the dividing line between planetary-mass companions and brown dwarf binary companions. However, we show using a basic core accretion derived model that when remnant proto-planetary disks contain a high metal fraction, and can form large cores (around a few  $\rm x10^2M_{\oplus})$ , core-to-envelope ratios of only a few percent can describe well most of the current benchmark binaries in metallicity-mass space.

We ran Monte Carlo simulations to explore the parameter space of our evolutionary models in mass,  $T_{\rm eff}$ , and log g as a function of metallicity and age. In general we found that more metal-rich systems tend towards lower-mass companions. Therefore, current models suggest that one could increase their sensitivity to lower-mass companions in the near infrared by searching around more metal-rich primaries.

We also tested if metallicity has an influence on the near infrared colours of brown dwarfs through varying dust opacity and found a possible trend that suggests that metal-rich atmospheres exhibit increased near infrared flux, particularly in the bluer near infrared bands. We accounted for age and mass effects using model corrections and identified a possible metallicity trend. However, due to mass/age biases in our benchmark sample this apparent metallicity trend may be caused by uncertainties in our model corrections, and an improved sample is needed. Finally, this paper can serve as a blueprint for future analyses of long period exoplanetary systems that host gas giants like Jupiter (e.g. Jones et al. 2010) that will be directly imaged by instruments like the GPI (Macintosh et al. 2006) and SPHERE (Beuzit et al. 2006).

#### ACKNOWLEDGMENTS

We acknowledge the comments from the anonymous referee that have helped to make this a better manuscript. We also thank Phil Lucas for some useful suggestions. JSJ acknowledges funding by Fondecyt through grant 3110004 and partial support from Centro de Astrofísica FONDAP 15010003, the GEMINI-CONICYT FUND and from the joint committee ESO-Government of Chile grant. ADJ is funded by a Fondecyt postdoctorado, under project number 3100098.

DJP, HRAJ, YP, OI and LY are supported by RoPACS, a Marie Curie Initial Training Network funded by the European Commission's Seventh Framework Program. MTR acknowledges partial support from CATA PB-06 and FONDAP 15010003. Based on observations made with the European Southern Observatory telescopes obtained from the ESO/ST-ECF Science Archive Facility.

#### REFERENCES

Allard F., Hauschildt P. H., Alexander D. R., Tamanai A., Schweitzer A., 2001, ApJ, 556, 357

Baraffe I., Chabrier G., 2010, A&A, 521, A44+

Baraffe I., Chabrier G., Allard F., Hauschildt P. H., 1998, A&A, 337, 403

Baraffe I., Chabrier G., Allard F., Hauschildt P. H., 2002, A&A, 382, 563

Baraffe I., Chabrier G., Barman T. S., Allard F., Hauschildt P. H., 2003, A&A, 402, 701

Barnes J. R., Collier Cameron A., James D. J., Donati J., 2000, MNRAS, 314, 162

Barnes J. R., Collier Cameron A., James D. J., Donati J.-F., 2001, MNRAS, 324, 231

Barrado y Navascués D., Stauffer J. R., Song I., Caillault J., 1999, ApJL, 520, L123

Beuzit J.-L., Feldt M., Dohlen K., et al 2006, The Messenger, 125, 29

Biller B. A., Liu M. C., Wahhaj Z., et al. 2010, ApJL, 720, L82

Bopp B. W., Hearnshaw J. B., 1983, ApJ, 267, 653

Burgasser A. J., Kirkpatrick J. D., Lowrance P. J., 2005, AJ, 129, 2849

Burgasser A. J., Witte S., Helling C., Sanderson R. E., Bochanski J. J., Hauschildt P. H., 2009, ApJ, 697, 148

Burningham B., Pinfield D. J., Leggett S. K., et al. 2009, MNRAS, 395, 1237

Chabrier G., Baraffe I., 1997, A&A, 327, 1039

Chabrier G., Baraffe I., 2000, ARA&A, 38, 337

Chabrier G., Baraffe I., Allard F., Hauschildt P., 2000, ApJ, 542, 464

Chabrier G., Gallardo J., Baraffe I., 2007, A&A, 472, L17 Chauvin G., Lagrange A.-M., Zuckerman B., Dumas C., Mouillet D., Song I., Beuzit J.-L., Lowrance P., Bessell M. S., 2005, A&A, 438, L29

Day-Jones A. C., Pinfield D. J., Napiwotzki R., Burningham B., Jenkins J. S., Jones H. R. A., Folkes S. L., Weights D. J., Clarke J. R. A., 2008, MNRAS, 388, 838

Day-Jones A. C., Pinfield D. J., Ruiz M. T., Beaumont H., Burningham B., Gallardo J., Gianninas A., Bergeron P., Napiwotzki R., Jenkins J. S., Zhang Z. H., Murray D. N., Catalán S., Gomes J., 2011, MNRAS, 410, 705

Day-Jones A. C., Pinfield D. J., Ruiz M. T., Burningham B., Zhang Z. H., Jones H. R. A., Gálvez-Ortiz M. C., Gallardo J., Clarke J. R. A., Jenkins J. S., 2011, Research, Science and Technology of Brown Dwarfs and Exoplanets: Proceedings of an International Conference held in Shangai on Occasion of a Total Eclipse of the Sun, Shangai, China, Edited by E.L. Martin; J. Ge; W. Lin; EPJ Web of Conferences, Volume 16, id.06012, 160, 6012 D'Orazi V., Randich S., Flaccomio E., Palla F., Sacco G. G., Pallavicini R., 2009, A&A, 501, 973

- Feigelson E. D., Lawson W. A., Stark M., Townsley L., Garmire G. P., 2006, AJ, 131, 1730
- Fischer D. A., Valenti J., 2005, ApJ, 622, 1102
- Gallardo J., Baraffe I., Chabrier G., 2011, in prep
- Gizis J. E., Kirkpatrick J. D., Wilson J. C., 2001, AJ, 121, 2185
- Hodgkin S. T., Irwin M. J., Hewett P. C., Warren S. J., 2009, MNRAS, 394, 675
- Holmberg J., Nordström B., Andersen J., 2007, A&A, 475, 519
- Innis J. L., Coates D. W., Thompson K., 1988, MNRAS, 233, 887
- Israelian G., Santos N. C., Mayor M., Rebolo R., 2001, Nature, 411, 163
- Israelian G., Santos N. C., Mayor M., Rebolo R., 2003, A&A, 405, 753
- Ivanyuk O., Pavlenko Y., Jenkins J., Jones H., 2011, in prep
- Jenkins J. S., Jones H. R. A., Biller B., O'Toole S. J., Pinfield D. J., Close L., Tinney C. G., Butler R. P., Wittenmyer R., Carter B., Day-Jones A. C., 2010, A&A, 515, A17+
- Jenkins J. S., Jones H. R. A., Goździewski K., Migaszewski C., Barnes J. R., Jones M. I., Rojo P., Pinfield D. J., Day-Jones A. C., Hoyer S., 2009, MNRAS, 398, 911
- Jenkins J. S., Jones H. R. A., Pavlenko Y., Pinfield D. J., Barnes J. R., Lyubchik Y., 2008, A&A, 485, 571
- Jenkins J. S., Jones H. R. A., Tinney C. G., Butler R. P., McCarthy C., Marcy G. W., Pinfield D. J., Carter B. D., Penny A. J., 2006, MNRAS, 372, 163
- Jenkins J. S., Murgas F., Rojo P., Jones H. R. A., Day-Jones A. C., Jones M. I., Clarke J. R. A., Ruiz M., Pinfield D. J., 2011, A&A, 531, 8
- Jones H. R. A., Butler R. P., Tinney C. G., O'Toole S., Wittenmyer R., Henry G. W., Meschiari S., Vogt S., Rivera E., Laughlin G., Carter B. D., Bailey J., Jenkins J. S., 2010, MNRAS, 403, 1703
- Jones H. R. A., Tsuji T., 1997, ApJL, 480, L39+
- Kaufer A., Stahl O., Tubbesing S., Norregaard P., Avila G., Francois P., Pasquini L., Pizzella A., 1999, The Messenger, 95, 8
- Kenyon S. J., Hartmann L., 1995, ApJS, 101, 117
- Kirkpatrick J. D., Dahn C. C., Monet D. G., Reid I. N., Gizis J. E., Liebert J., Burgasser A. J., 2001, AJ, 121, 3235
- Kirkpatrick J. D., Looper D. L., Burgasser A. J., Schurr S. D., Cutri R. M., Cushing M. C., Cruz K. L., Sweet A. C., Knapp G. R., Barman T. S., Bochanski J. J., Roellig T. L., McLean I. S., McGovern M. R., Rice E. L., 2010, ApJS, 190, 100
- Kraft R. P., 1967, apj, 150, 551
- Kupka F., Piskunov N., Ryabchikova T. A., Stempels H. C., Weiss W. W., 1999, A&AS, 138, 119
- Kurucz R. L., Furenlid I., Brault J., Testerman L., 1984, Solar flux atlas from 296 to 1300 nm
- Lachaume R., Dominik C., Lanz T., Habing H. J., 1999, A&A, 348, 897
- Leggett S. K., Allard F., Geballe T. R., Hauschildt P. H., Schweitzer A., 2001, ApJ, 548, 908
- Leggett S. K., Hauschildt P. H., Allard F., Geballe T. R., Baron E., 2002, MNRAS, 332, 78
- Linsky J. L., 1969, ApJ, 156, 989

- Liu M. C., Leggett S. K., Chiu K., 2007, ArXiv Astrophysics e-prints
- Lodieu N., Zapatero Osorio M. R., Martín E. L., Solano E., Aberasturi M., 2010, ApJL, 708, L107
- Macintosh B., Graham J., Palmer D., et al 2006, in Society of Photo-Optical Instrumentation Engineers (SPIE) Conference Series Vol. 6272 of Presented at the Society of Photo-Optical Instrumentation Engineers (SPIE) Conference, The Gemini Planet Imager
- Mamajek E. E., Hillenbrand L. A., 2008, apj, 687, 1264
- Marois C., Macintosh B., Barman T., Zuckerman B., Song I., Patience J., Lafrenière D., Doyon R., 2008, Science, 322, 1348
- Marques J. P., Monteiro M. J. P. F. G., Fernandes J. M., 2008, Ap&SS, 316, 173
- Martin E. L., Rebolo R., Magazzu A., Pavlenko Y. V., 1994, A&A, 282, 503
- Mordasini C., Alibert Y., Benz W., 2009, A&A, 501, 1139 Mordasini C., Alibert Y., Benz W., Naef D., 2008, in D. Fischer, F. A. Rasio, S. E. Thorsett, & A. Wolszczan ed., Extreme Solar Systems Vol. 398 of Astronomical Society of the Pacific Conference Series, Giant Planet Formation by Core Accretion. pp 235-+
- Mugrauer M., Vogt N., Neuhäuser R., Schmidt T. O. B., 2010, A&A, 523, L1+
- Murray D. N., Burningham B., Jones H. R. A., Pinfield D. J., Lucas P. W., Leggett S. K., Tinney C. G., Day-Jones A. C., Weights D. J., Lodieu N., Pérez Prieto J. A., Nickson E., Zhang Z. H., Clarke J. R. A., Jenkins J. S., Tamura M., 2011, MNRAS, 414, 575
- Nordström B., Mayor M., Andersen J., Holmberg J., Pont F., Jørgensen B. R., Olsen E. H., Udry S., Mowlavi N., 2004, A&A, 418, 989
- Noyes R. W., Hartmann L. W., Baliunas S. L., Duncan D. K., Vaughan A. H., 1984, ApJ, 279, 763
- O'dell C. R., 2001, ARA&A, 39, 99
- Ortega V. G., Jilinski E., de la Reza R., Bazzanella B., 2009, AJ, 137, 3922
- Pavlenko Y., Jenkins J., Jones H., Ivanyuk O., 2011, submitted
- Pavlenko Y. V., 1997, Ap&SS, 253, 43
- Pavlenko Y. V., 2003, Astronomy Reports, 47, 59
- Pavlenko Y. V., Magazzu A., 1996, A&A, 311, 961
- Perryman M. A. C., Lindegren L., Kovalevsky J., et al. 1997, A&A, 323, L49
- Pinfield D. J., Jones H. R. A., Steele I. A., 2005, PASP, 117, 173
- Pinsonneault M., 1997, ARA&A, 35, 557
- Potter D., Martín E. L., Cushing M. C., Baudoz P., Brandner W., Guyon O., Neuhäuser R., 2002, ApJL, 567, L133 Radigan J., Lafrenière D., Jayawardhana R., Doyon R., 2008, ApJ, 689, 471
- Randich S., Gratton R., Pallavicini R., 1993, A&A, 273, 194
- Rebull L. M., Stapelfeldt K. R., Werner M. W., Mannings V. G., Chen C., Stauffer J. R., Smith P. S., Song I., Hines D., Low F. J., 2008, ApJ, 681, 1484
- Rocha-Pinto H. J., Maciel W. J., 1998, MNRAS, 298, 332 Rocha-Pinto H. J., Maciel W. J., Scalo J., Flynn C., 2000, A&A, 358, 850
- Sahlmann J., Segransan D., Queloz D., Udry S., 2010, ArXiv e-prints

- Siess L., Dufour E., Forestini M., 2000, A&A, 358, 593 Simon M., Schaefer g. H., 2011, ArXiv e-prints
- Soderblom D. R., King J. R., Henry T. J., 1998, AJ, 116, 396
- Stamatellos D., Whitworth A. P., 2009, MNRAS, 392, 413 van Leeuwen F., 2007, A&A, 474, 653
- Wahhaj Z., Liu M. C., Biller B. A., et a., 2011, ApJ, 729, 139
- Weights D. J., Lucas P. W., Roche P. F., Pinfield D. J., Riddick F., 2009, MNRAS, 392, 817
- White R. J., Hillenbrand L. A., 2005, ApJL, 621, L65
- Wilson J. C., Kirkpatrick J. D., Gizis J. E., Skrutskie M. F., Monet D. G., Houck J. R., 2001, AJ, 122, 1989
- Yakovina L. A., Pavlenko Y. V., Abia C., Rosenbush A. E., 2011, KFNT, 27, 26
- Zhang Z. H., Pinfield D. J., Day-Jones A. C., Burningham B., Jones H. R. A., Yu S., Jenkins J. S., Han Z., Gálvez-Ortiz M. C., Gallardo J., García-Pérez A. E., Weights D., Tinney C. G., Pokorny R. S., 2010, MNRAS, 404, 1817
- Zuckerman B., Song I., Bessell M. S., Webb R. A., 2001, ApJL, 562, L87